

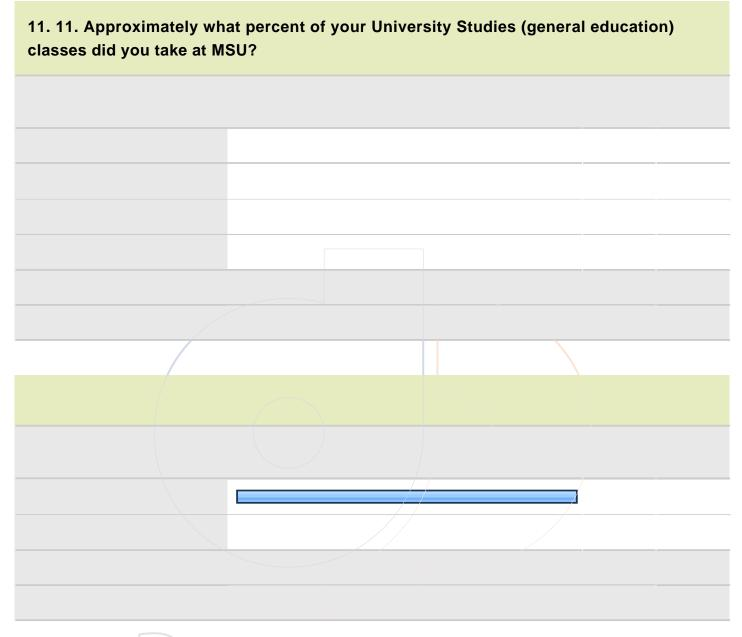
| 5. 5. What is your residency classification at MSU? | |
|---|----|
| answered question | 13 |
| skipped question | 0 |

| Response Percent | Response Count |
|---------------------|--|
| 76.9% | 10 |
| 23.1% | 3 |
| 0.0% | 0 |
| 0.0% | 0 |
| answered question | 13 |
| skipped question | 0 |
| | Percent 76.9% 23.1% 0.0% 0.0% answered question |

7. 7. Has either of your parents received a bachelor's degree?

| Response Percent | Response Count |
|---------------------|-------------------|
| Yes 30.8% | 4 |
| No 69.2% | 9 |
| answered question | 13 |
| skipped question | 0 |





13. 13. In which Residential College are you a member?

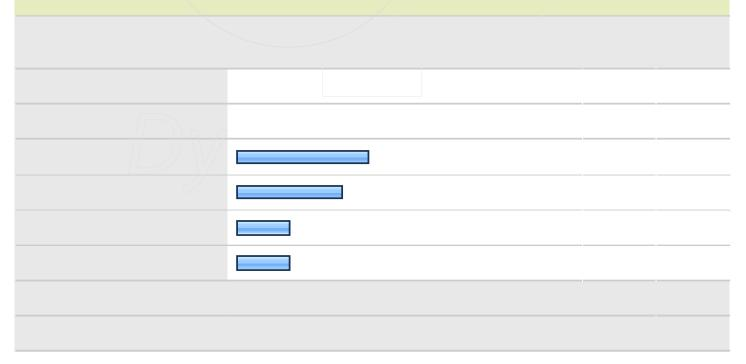
| | | Response Percent | Response Count |
|----------------------------|--|---------------------|-------------------|
| Do not know | | 7.7% | , |
| Clark College | | 15.4% | 2 |
| Elizabeth College | | 23.1% | : |
| Franklin-Springer Colleges | | 15.4% | 2 |
| Hart College | | 7.7% | |
| Hester College | | 7.7% | |
| Regents College | | 0.0% | (|
| Richmond College | | 15.4% | : |
| White College | | 7.7% | |
| | | answered question | 1: |
| | | skipped question | |

| 13. 13. In which Residential College are you a member? | |
|--|----|
| answered question | 13 |
| skipped question | 0 |

14. 14. Have you ever received any type of Financial Aid while at MSU? (scholarships, grants, work-study, etc.)

| | | Response Percent | Response Count |
|-----|-------|---------------------|-------------------|
| Yes | | 92.3% | 12 |
| No | | 7.7% | 1 |
| | answe | red question | 13 |
| | skip | ped question | 0 |
| | | | |

15. 15. How many years will it take you to complete your degree from the point of your initial enrollment in college (including any time at a previous institution)?




16. 16. In what range does your grade point average fall?

| | Response Percent | Response Count |
|----------------|---------------------|-------------------|
| Less than 2.00 | 0.0% | 0 |
| 2.00-2.50 | 0.0% | 0 |
| 2.51-3.00 | 15.4% | 2 |
| 3.01-3.50 | 23.1% | 3 |
| 3.51-4.00 | 61.5% | 8 |
| | answered question | 13 |
| | skipped question | 0 |

| | | Response Percent | Response Count |
|--|-------|---------------------|-------------------|
| Accounting | | 0.0% | 0 |
| Advertising | | 0.0% | 0 |
| Agricultural Science & Technology (associate's) | | 0.0% | 0 |
| Agricultural Science (bachelor's) | | 0.0% | 0 |
| Animal Technology/Animal-Equine | | 0.0% | 0 |
| Animal Technology/Vet Tech, Pre-Vet | | 0.0% | 0 |
| Applied Physics | | 0.0% | 0 |
| Art | | 0.0% | 0 |
| Athletic Training | | 0.0% | 0 |
| Biology | | 0.0% | 0 |
| Business Administration (associate's) | | 0.0% | 0 |
| Business Administration (bachelor's) | | 0.0% | 0 |
| Career & Technical Education (associate's) | | 0.0% | 0 |
| Career & Technical Education (bachelor's) | | 0.0% | 0 |
| Chemistry | | 0.0% | 0 |
| Civil Engineering Technology (associate's) | | 0.0% | 0 |
| | answe | red question | 13 |
| | skip | ped question | 0 |

| Civil Engineering Technology (bachelor's) | | 0.0% | 0 |
|--|---------|-------------|----|
| Communication Disorders | | 0.0% | 0 |
| Community Health | | 0.0% | 0 |
| Computer Information Systems | | 0.0% | 0 |
| Computer Science | | 0.0% | 0 |
| Creative Writing (BFA) | | 0.0% | 0 |
| Criminal Justice | | 0.0% | 0 |
| Economics | | 0.0% | 0 |
| Electromechanical Engineering Technology | | 0.0% | 0 |
| Elementary School Education | | 0.0% | 0 |
| Engineering Graphics & Design | | 0.0% | 0 |
| Engineering Physics | | 0.0% | 0 |
| English | | 0.0% | 0 |
| English Education (TESOL) | | 0.0% | 0 |
| Exercise Science | | 0.0% | 0 |
| Finance | | 0.0% | 0 |
| French | | 0.0% | 0 |
| General Studies (associate's) | | 0.0% | 0 |
| Geosciences | | 0.0% | 0 |
| German | | 0.0% | 0 |
| | answere | ed question | 13 |
| | skippe | ed question | 0 |

| Graphic Communications Media | 0.0% | 0 |
|--|-------------------|----|
| Health & Physical Education | 0.0% | 0 |
| Health Information Administration | 0.0% | 0 |
| History | 0.0% | 0 |
| Industrial Technology (associate's) | 0.0% | 0 |
| Integrated Studies (BIS) | 0.0% | 0 |
| Interdisciplinary Early Childhood Education | 0.0% | 0 |
| Interior Design | 0.0% | 0 |
| International Business | 0.0% | 0 |
| International Studies | 0.0% | 0 |
| Japanese | 0.0% | 0 |
| Journalism | 0.0% | 0 |
| Learning & Behavior Disorders | 0.0% | 0 |
| Liberal Arts | 0.0% | 0 |
| Logistics & Supply Chain Management | 0.0% | 0 |
| Management | 0.0% | 0 |
| Manufacturing Technology | 0.0% | 0 |
| Marketing | 0.0% | 0 |
| Mathematics | 0.0% | 0 |
| | answered question | 13 |
| | skipped question | 0 |
| | | |



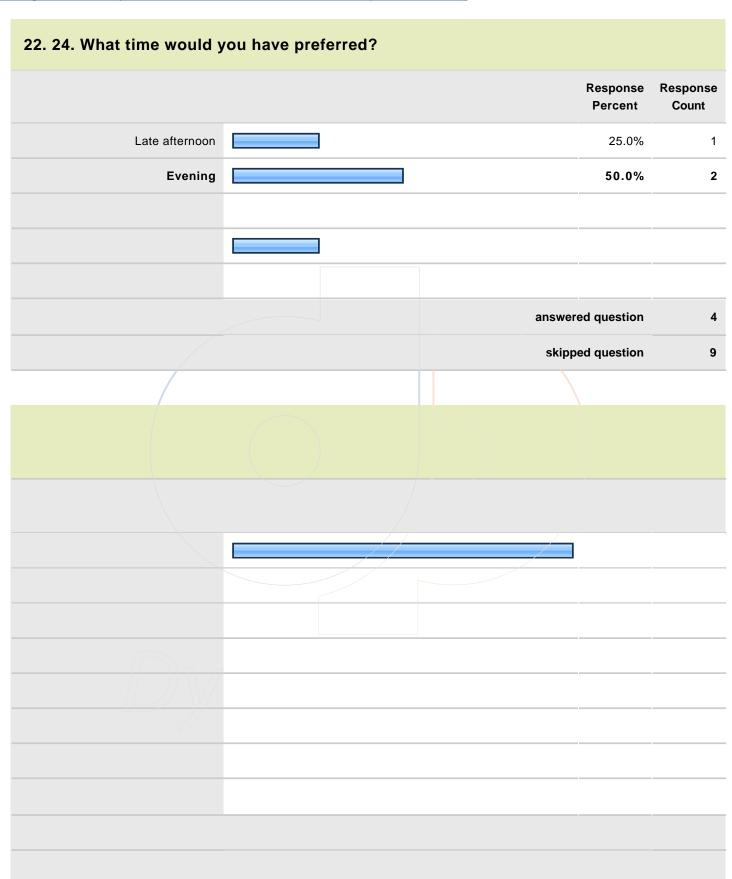
| | skipped question | 0 |
|---------------------------------|-------------------|----|
| | answered question | 13 |
| Wildlife & Conservation Biology | 0.0% | 0 |
| Theatre | 0.0% | 0 |
| Television Production | 0.0% | 0 |

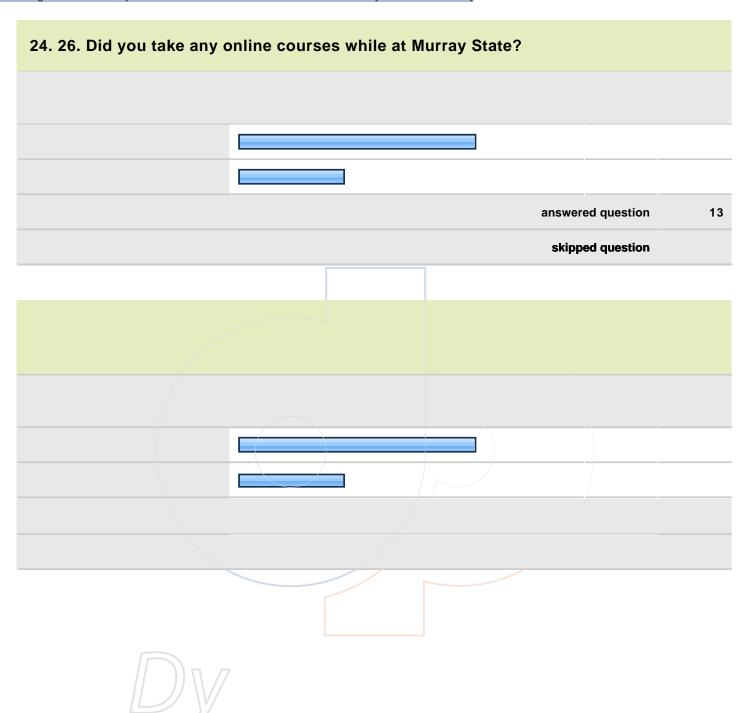
18. 20. What is the highest degree you eventually hope to receive?

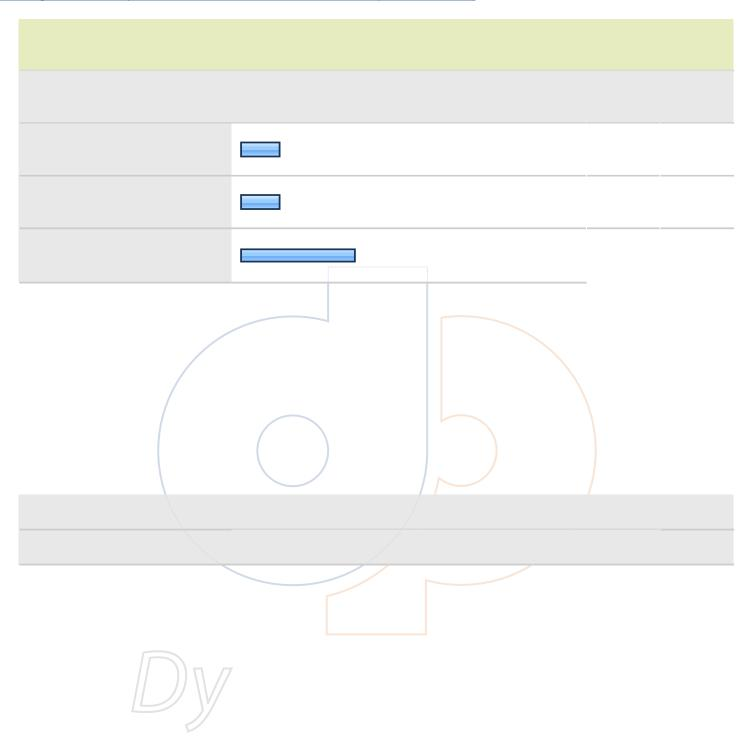
| | | Response Percent | |
|---------------|--|---------------------|----------|
| Associate | | 0.0% | , b (|
| Baccalaureate | | 30.8% | , D 2 |
| Graduate | | 61.5% | σ ε |
| Professional | | 7.7% | , o |
| | | answered question | n 1: |
| | | skipped question | n (|

| | Response Percent | Respons Count |
|--------------------------------------|---------------------|------------------|
| Did not change major/area | 84.6% | 1 |
| Did not initially declare major/area | 0.0% | |
| Changed major/area | 15.4% | |
| | answered question | 1 |
| | skipped question | |
| | | |











| 26. 28. Why did it take you an extra semester or more? | |
|--|---|
| answered question | 9 |
| skipped question | 4 |

27. 29. Did you have trouble getting any course(s) you needed while at Murray State? Response Percent Response Count Yes 30.8% 4 No 69.2% 9 answered question 13 skipped question 0

| 8. 30. Why did you have | rouble get | ting the cou | rse? | | | |
|--|------------|--------------|------|---------|---------------------|------------------|
| | | | | | Response Percent | Respons Count |
| The course was not offered the semester I needed it. | | | | | 50.0% | |
| The course was not offered at hours convenient to my work schedule. | | | | | 0.0% | |
| The course was not offered at hours suitable for my school schedule. | | | | | 0.0% | |
| All course sections were closed. | |] | | | 25.0% | |
| | |] | | | | |
| | | | | answere | d question | |
| | | | | skippe | ed question | |





31. 33. Which statement best describes your experience with academic advising in your major/area?

answered question



32. Questions 34-48 For each of these items, indicate the extent to which you were satisfied.

| Very satisfied | |
|-------------------|----------------------|
| | |
| | |
| | |
| | |
| | |
| | |
| | |
| | |
| | |
| | |
| | |
| | |
| | answered question 12 |
| | skipped question 12 |


\$kdepartm/GSOfI hemplovm/GSOafterVerv0003n

32. Questions 34-48 For each of these items, indicate the extent to which you were satisfied.

| | | | | l question l question | 12 |
|-----------|-----------|---|--|---|--|
| | | | answered | I question | 12 |
| | | | | | |
| 33.3% (4) | 50.0% (6) | 16.7% (2) | 0.0% (0) | 3.17 | 12 |
| 41.7% (5) | 58.3% (7) | 0.0% (0) | 0.0% (0) | 3.42 | 12 |
| 33.3% (4) | 58.3% (7) | 8.3% (1) | 0.0% (0) | 3.25 | 12 |
| | 41.7% (5) | 33.3% (4) 58.3% (7) 41.7% (5) 58.3% (7) 33.3% (4) 50.0% (6) | 33.3% (4) 58.3% (7) 8.3% (1) 41.7% (5) 58.3% (7) 0.0% (0) 33.3% (4) 50.0% (6) 16.7% (2) | 33.3% (4) 58.3% (7) 8.3% (1) 0.0% (0) 41.7% (5) 58.3% (7) 0.0% (0) 0.0% (0) 33.3% (4) 50.0% (6) 16.7% (2) 0.0% (0) | 33.3% (4) 58.3% (7) 8.3% (1) 0.0% (0) 3.25 41.7% (5) 58.3% (7) 0.0% (0) 0.0% (0) 3.42 33.3% (4) 50.0% (6) 16.7% (2) 0.0% (0) 3.17 |

33. Questions 49-55 University Studies is designed to offer you a broad base of skills and knowledge and to prepare you for upper division study. Please indicate how effective University Studies at Murray State was in helping you achieve these goals.

| | Very effective | Effective | Ineffective | Very ineffective | Rating Average | Rating Count |
|--------------------|-------------------|-----------|-------------|---------------------|-------------------|-----------------|
| 49. Writing skills | 41.7% (5) | 58.3% (7) | 0.0% (0) | 0.0% (0) | 3.42 | 12 |
| | | | | | | |
| | | | | | | |
| | | | | | | |
| | | | | | | |
| | | | | | | |
| | | | | | | |
| | | | | | | |
| | | | | answere | ed question | 12 |
| | | | | skippe | ed question | 1 |



| 8.3% (1) | 16.7% (2) | 0.0% (0) | 0.0% (0) | 75.0% (9) | 3.33 | 12 |
|--------------|---|--|---|---|---|--|
| 16.7% (2) | 75.0% (9) | 0.0% (0) | 8.3% (1) | 0.0% (0) | 3.00 | 12 |
| 16.7% (2) | 50.0% (6) | 0.0% (0) | 0.0% (0) | 33.3% (4) | 3.25 | 12 |
| 8.3% (1) | 8.3% (1) | 8.3% (1) | 0.0% (0) | 75.0% (9) | 3.00 | 12 |
| 8.3% (1) | 25.0% (3) | 0.0% (0) | 0.0% (0) | 66.7% (8) | 3.25 | 12 |
| 16.7% (2) | 75.0% (9) | 0.0% (0) | 0.0% (0) | 8.3% (1) | 3.18 | 12 |
| 25.0% (3) | 66.7% (8) | 0.0% (0) | 0 .0% (0) | 8.3% (1) | 3.27 | . 12 |
| 16.7% (2) | 41.7% (5) | 0.0% (0) | 0.0% (0) | 41.7% (5) | 3.29 | 12 |
| | | | | | | |
| | | | | | | |
| | | | | | | |
| | | | | | | |
| | | | | | | |
| | | | | | | |
| | | | | | | |
| | 16.7% (2) 16.7% (2) 8.3% (1) 8.3% (1) 16.7% (2) 25.0% (3) 16.7% | 16.7% 75.0% (2) (9) 16.7% 50.0% (2) (6) 8.3% (1) 8.3% (1) 8.3% (1) 25.0% (3) 16.7% 75.0% (2) (9) 25.0% 66.7% (3) (8) 16.7% 41.7% | 16.7% (2) $75.0%$ (9) $0.0%$ (0) $16.7%$ (2) $50.0%$ (6) $0.0%$ (0) $8.3%$ (1) $8.3%$ (1) $8.3%$ (1) $8.3%$ (1) $8.3%$ (1) $8.3%$ (1) $8.3%$ (1) $25.0%$ (3) $0.0%$ (0) $16.7%$ (2) $75.0%$ (9) $0.0%$ (0) $25.0%$ (3) $66.7%$ (3) $0.0%$ (0) $16.7%$ (3) $41.7%$ $0.0%$ (0) | 16.7% (2) $75.0%$ (9) $0.0%$ (0) $8.3%$ (1) $16.7%$ (2) $50.0%$ (6) $0.0%$ (0) $0.0%$ (0) $8.3%$ (1) $8.3%$ (1) $0.0%$ (0) $0.0%$ (0) $8.3%$ (1) $8.3%$ (1) $8.3%$ (1) $0.0%$ (0) $8.3%$ (1) $25.0%$ (3) $0.0%$ (0) $0.0%$ (0) $16.7%$ $75.0%$ (9) $0.0%$ (0) $0.0%$ (0) $25.0%$ (3) $66.7%$ (3) $0.0%$ (0) $0.0%$ (0) $16.7%$ $41.7%$ $0.0%$ (0) $0.0%$ (0) | 8.3% (1) $16.7%$ (2) $0.0%$ (0) $0.0%$ (0) (0) $16.7%$ $75.0%$ $0.0%$ (0) $8.3%$ (1) $0.0%$ (0) $16.7%$ $50.0%$ $0.0%$ (0) $0.0%$ (0) $0.0%$ (0) $16.7%$ $50.0%$ $0.0%$ (0) $0.0%$ (0) $0.0%$ (0) $16.7%$ $50.0%$ $0.0%$ (0) $0.0%$ (0) $33.3%$ (2) (6) $0.0%$ (0) $0.0%$ (0) $75.0%$ $8.3%$ (1) $8.3%$ (1) $8.3%$ (1) $0.0%$ (0) $75.0%$ $8.3%$ (1) $25.0%$ (3) $0.0%$ (0) $0.0%$ (0) $66.7%$ (2) (9) $0.0%$ (0) $0.0%$ (0) $8.3%$ $16.7%$ $75.0%$ $0.0%$ (0) $0.0%$ (0) $8.3%$ (2) (9) $0.0%$ (0) $0.0%$ (0) $8.3%$ (3) (8) $0.0%$ (0) $0.0%$ (0) $41.7%$ | 8.3% (1) $16.7%$ (2) $0.0%$ (0) $0.0%$ (0) $0.0%$ (0) 3.33 $16.7%$ $75.0%$ $0.0%$ (0) $8.3%$ (1) $0.0%$ $0.0%$ $16.7%$ $50.0%$ $0.0%$ (0) $0.0%$ (0) $3.33%$ 3.00 $16.7%$ $50.0%$ $0.0%$ (0) $0.0%$ (0) $33.3%$ 3.25 $8.3%$ (1) $8.3%$ (1) $8.3%$ (1) $0.0%$ (0) $75.0%$ 3.00 $8.3%$ (1) $25.0%$ (3) $0.0%$ (0) $0.0%$ (0) $66.7%$ 3.25 $16.7%$ $75.0%$ $0.0%$ (0) $0.0%$ (0) $8.3%$ 3.18 $25.0%$ $66.7%$ $0.0%$ (0) $0.0%$ (0) $8.3%$ 3.27 $16.7%$ $41.7%$ $0.0%$ (0) $0.0%$ (0) $41.7%$ 3.29 |

0.99-Department of Music /G-0.985220 335 Td (75. NCAA Sports)Ti 0.2159 Tc (

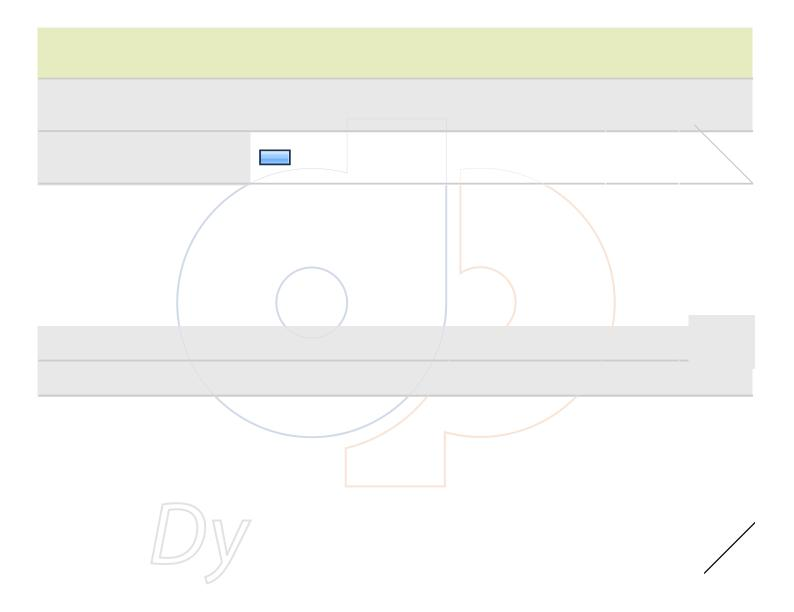
DynamicPDF for .NET v7.0.1.35 (Build 22435)

34. Questions 56-89For each of these services, activities or programs that you used, please indicate the extent to which you were satisfied that they met your needs. For those that you did not use, mark the "Did Not Use" option.

| 82. Student Disability Services (SDS) | 16.7% (2) | 8.3% (1) | 0.0% (0) | 0.0% (0) | 75.0% (9) | 3.67 | 12 |
|--|--------------|--------------|----------|----------|---------------|----------|----|
| 83. Transcript requests | 8.3% (1) | 66.7% (8) | 0.0% (0) | 0.0% (0) | 25.0% (3) | 3.11 | 12 |
| 84. Student Support Services (SSS) | 9.1% (1) | 27.3% (3) | 0.0% (0) | 0.0% (0) | 63.6% (7) | 3.25 | 11 |
| 85. Transfer Center | 8.3% (1) | 41.7% (5) | 0.0% (0) | 0.0% (0) | 50.0% (6) | 3.17 | 12 |
| 86. University Counseling Services | 25.0% (3) | 41.7% (5) | 0.0% (0) | 0.0% (0) | 33.3% (4) | 3.38 | 12 |
| 87. Veteran Services | 8.3% (1) | 16.7% (2) | 0.0% (0) | 0.0% (0) | 75.0% (9) | 3.33 | 12 |
| 88. Wellness Center | 41.7% (5) | 58.3% (7) | 0.0% (0) | 0.0% (0) | 0.0% (0) | 3.42 | 12 |
| 89. Women's Center | 8.3% (1) | 8.3% (1) | 0.0% (0) | 0.0% (0) | 83.3% (10) | 3.50 | 12 |
| | | | | | answered | question | 12 |
| | | | | | skipped | question | 1 |


35. 90. To what extent did you participate in Residential College activities?

| | Response Percent | Response Count |
|---------------------|---------------------|-------------------|
| Did not participate | 16.7% | 2 |
| Frequently | 16.7% | 2 |
| Occasionally | 8.3% | 1 |
| Seldom | 58.3% | 7 |
| | answered question | 12 |
| | skipped question | 1 |
| Dy | | |




38. Questions 93-102 The University has formulated ten desired "Characteristics of the Murray State University Graduate." Please indicate how effective your MSU experience was in enhancing your abilities in each area.

| | Very effective | Effective | Ineffective | Very ineffective | Rating Average | Rating Count |
|--|-------------------|-----------|-------------|---------------------|-------------------|-----------------|
| 93. Engage in mature, independent and creative thought and express that thought effectively in oral and written communication; | 50.0% (6) | 50.0% (6) | 0.0% (0) | 0.0% (0) | 3.50 | 12 |
| 94. Understand and apply the critical and scientific methodologies that academic disciplines employ to discover knowledge and ascertain its validity; | 25.0% (3) | 75.0% (9) | 0.0% (0) | 0.0% (0) | 3.25 | 12 |
| 95. Apply sound standards of information gathering, analysis and evaluation to reach logical decisions; | 33.3% (4) | 66.7% (8) | 0.0% (0) | 0.0% (0) | 3.33 | 12 |
| 96. Understand the roles and applications of science and technology in the solution of the problems of a changing world; | 33.3% (4) | 50.0% (6) | 16.7% (2) | 0.0% (0) | 3.17 | 12 |
| 97. Demonstrate a critical understanding of the world's historical, literary, philosophical and artistic traditions; | 33.3% (4) | 66.7% (8) | 0.0% (0) | 0.0% (0) | 3.33 | 12 |
| 98. Understand the dynamics of cultural diversity, of competing economic and political systems, and of complex moral and ethical issues; | 50.0% (6) | 50.0% (6) | 0.0% (0) | 0.0% (0) | 3.50 | 12 |
| 99. Understand the nature of and engage in ethical behavior and responsible citizenship; | 58.3% (7) | 41.7% (5) | 0.0% (0) | 0.0% (0) | 3.58 | 12 |
| | | | | answere | ed question | 12 |
| | | | | skippe | ed question | 1 |









41. 105. If you intend to work full-time, what do you expect your salary to be?

| answered | question | 12 |
|----------|----------|----|
|----------|----------|----|


42. 106. If you intend to continue your education, please indicate which statement best describes the institution you will attend.

| | | Response Percent | Response Count |
|--|--------|---------------------------|-------------------|
| Murray State University | | 16.7% | 2 |
| University/College in Kentucky | | 8.3% | 1 |
| University/College outside Kentucky | | 25.0% | 3 |
| Does not apply | | 50.0% | 6 |
| | answer | e <mark>d question</mark> | 12 |
| | skipp | ed question | 1 |

43. 107. "I would recommend Murray State University to a prospective student."

| | Response Percent | Response Count |
|-------------------|---------------------|-------------------|
| Strongly agree | 58.3% | 7 |
| Agree | 41.7% | 5 |
| Disagree | 0.0% | 0 |
| Strongly disagree | 0.0% | 0 |
| | answered question | 12 |
| | skipped question | 1 |


| 44. Feedback: | |
|-------------------|-------------------|
| | Response Count |
| | 2 |
| answered question | 2 |
| skipped question | 11 |



| | answered | Response Percent | Response Count |
|------------|----------|---------------------|-------------------|
| Accounting | | | |
| | | | |
| | | | |
| | | | |
| | | | |
| | | | |
| | | | |
| | | | |
| | | | |
| | | | |
| | | | |
| | | | |
| \square | | | |
| | | | |
| | | | |
| | | | |
| | | | |
| | | | |
| | | | |
| | answere | ed question | 0 |
| | skipp | ed question | 13 |

| Career & Technical Education (associate's) | | | 0.0% | (|
|--|--|---|------|---|
| Career & Technical Education (bachelor's) | | | 0.0% | (|
| Criminal Justice | | | 0.0% | (|
| Elementary School Education | | | 0.0% | (|
| Health & Physical Education | | | 0.0% | (|
| Interdisciplinary Early Childhood Education | | | 0.0% | (|
| Learning & Behavior Disorders | | | 0.0% | |
| Middle School Education | | | 0.0% | |
| | | / | | |
| | | | | |
| | | | | |
| | | | | |
| | | | | |
| | | | | |
| | | | | |
| | | | | |
| | | | | |
| | | | | |
| | | | | |
| | | | | |
| | | | | |
| | | | | |

| Sociology | | 0.0% | 0 |
|---------------------------------|------|-------------------|----|
| History | | 0.0% | 0 |
| Liberal Arts | | 0.0% | 0 |
| French | | 0.0% | 0 |
| German | | 0.0% | 0 |
| Japanese | | 0.0% | 0 |
| Spanish | | 0.0% | 0 |
| Music | | 0.0% | 0 |
| Music Business | | 0.0% | 0 |
| Psychology | | 0.0% | 0 |
| Theatre | | 0.0% | |
| Biology | | 0.0% | 0 |
| Wildlife & Conservation Biology | | 0.0% | |
| | | | |
| | | | |
| | | | |
| | | | |
| | | | |
| | | | |
| | | | |
| | | | |
| | | | |
| | | answered question | 0 |
| | | skipped question | 13 |



| 0 | 0.0% | Integrated Studies (BIS) |
|----|-------------------|-------------------------------|
| 0 | 0.0% | General Studies (associate's) |
| 0 | answered question | |
| 13 | skipped question | |
| | | |