

5. 5. What is your residency classification at MSU?	
answered question	34
skipped question	0

6. 6. Age			
		Response Percent	Response Count
24 or younger		85.3%	29
25-34		11.8%	4
35-44		2.9%	1
45 or older		0.0%	0
	answei	red question	34
	skipp	ed question	0
		/	

7. 7. Has either of your parents received a bachelor's degree?


Respo Perce		Response Count
Yes 61	.8%	21
No 38	.2%	13
answered ques	tion	34
skipped ques	tion	0

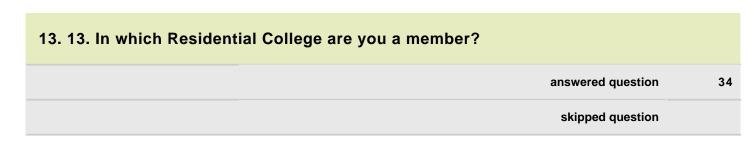
8. 8. Has either of your parents received a degree from MSU? answered question 33 skipped question

11. 11. Approximately what percent of your University Studies (general education) classes did you take at MSU?

		Response Percent	Response Count
Under 25%		40.0%	2
25-49%		0.0%	0
50-74%		20.0%	1
75-100%		40.0%	2
		answered question	5
		skipped question	29
12. 12. What has been you	ir attendance status at MS	U?	
		Response Percent	Response Count
Primarily full-time		94.1%	32
Primarily part-time		5.9%	2
		answered question	34
		skipped question	0

2016-17 ÌÇÐÄlôgobë Sulrvey







Department of Journalism & Mass Communications





Department of Journalism & Mass Communications

2016-17 ÌÇÐÄlôgolōë Sulrvey

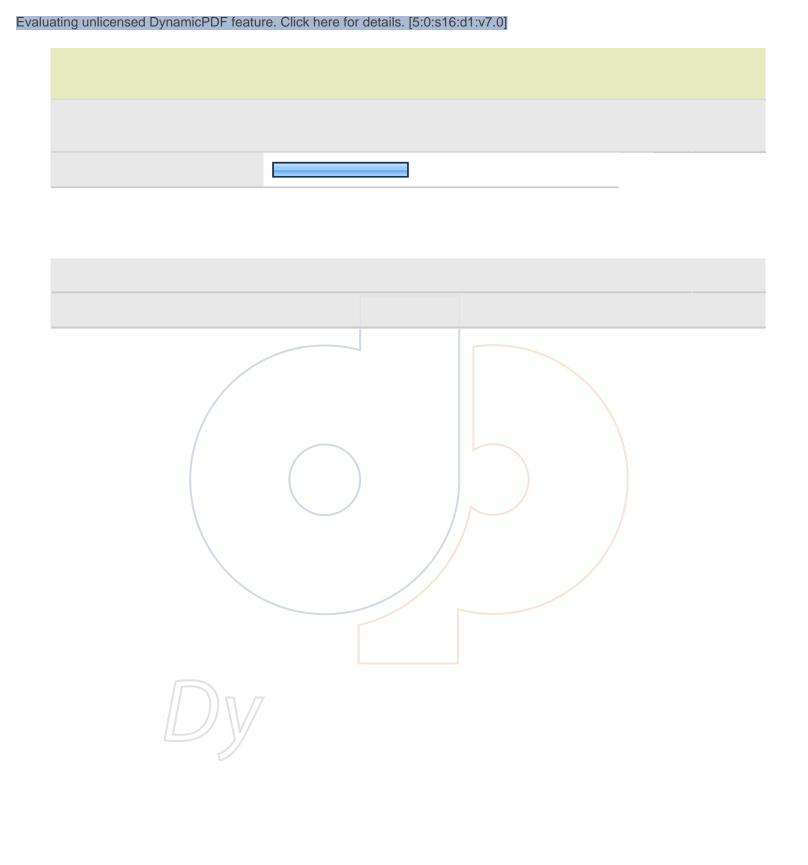
Civil Engineering Tachnology (bachelor's) 0.0% 0 Communitation Disorders 0.0% 0 Community Health 0.0% 0 Computer Information Systems 0.0% 0 Computer Science 0.0% 0 Creative Writing (BFA) 0.0% 0 Creative Writing (BFA) 0.0% 0 Creative Writing (BFA) 0.0% 0 Economics 0.0% 0 Economics 0.0% 0 Electromechanical Engineering Technology 0.0% 0 Elementary School Education 0.0% 0 Engineering Graphics & Design 0.0% 0 Engineering Physics 0.0% 0 Certaits Education (TESOL) 0.0% 0 French 0.0% 0 French 0.0% 0 General Studies (associate's) 0.0% 0 General Studies (associate's) 0.0% 0 General 0.0% 0 General 0.0% 0	Obsil Experience in a Table state			
Community Health0.0%0Computer Information Systems0.0%0Computer Science0.0%0Creative Writing (BFA)0.0%0Criminal Justice0.0%0Economics0.0%0Electromechanical Engineering Technology0.0%0Elementary School Education0.0%0Engineering Physics0.0%0English Education (TESOL)0.0%0Exercise Science0.0%0Finance0.0%0General Studies (associate's)0.0%0General Studies (associate's)0.0%0German0.0%0German0.0%0			0.0%	0
Computer Information Systems0.0%0Computer Science0.0%0Creative Writing (BFA)0.0%0Criminal Justice0.0%0Economics0.0%0Electromechanical Engineering Technology0.0%0Elementary School Education0.0%0Engineering Graphics & Design0.0%0Engineering Physics0.0%0English Education (TESOL)0.0%0English Education (TESOL)0.0%0French0.0%0General Studies (associate's)0.0%0German0.0%0German0.0%0	Communication Disorders		0.0%	0
Computer Science0.0%0Creative Writing (BFA)0.0%0Criminal Justice0.0%0Economics0.0%0Economics0.0%0Electromechanical Engineering Technology0.0%0Elementary School Education0.0%0Engineering Graphics & Design0.0%0Engineering Physics0.0%0Engish Education (TESOL)0.0%0Exercise Science0.0%0General Studies (associate's)0.0%0German0.0%0	Community Health		0.0%	0
Creative Writing (BFA)0.0%0Criminal Justice0.0%0Economics0.0%0Electromechanical Engineering Technology0.0%0Elementary School Education0.0%0Engineering Graphics & Design0.0%0Engineering Physics0.0%0English Education (TESOL)0.0%0Exercise Science0.0%0Finance0.0%0General Studies (associate's)0.0%0German0.0%0	Computer Information Systems		0.0%	0
Criminal Justice0.0%0Economics0.0%0Electromechanical Engineering Technology0.0%0Elementary School Education0.0%0Engineering Graphics & Design0.0%0Engineering Physics0.0%0English Education (TESOL)0.0%0Exercise Science0.0%0Finance0.0%0General Studies (associate's)0.0%0German0.0%0O0.0%0	Computer Science		0.0%	0
Economics0.0%0Electromechanical Engineering Technology0.0%0Elementary School Education0.0%0Engineering Graphics & Design0.0%0Engineering Physics0.0%0Cenglish Education (TESOL)0.0%0Exercise Science0.0%0Finance0.0%0General Studies (associate's)0.0%0German0.0%0German0.0%0	Creative Writing (BFA)		0.0%	0
Electromechanical Engineering Technology 0.0% 0 Elementary School Education 0.0% 0 Engineering Graphics & Design 0.0% 0 Engineering Physics 0.0% 0 English Education (TESOL) 0.0% 0 Exercise Science 0.0% 0 Finance 0.0% 0 General Studies (associate's) 0.0% 0 German 0.0% 0	Criminal Justice		0.0%	0
Technology 0.0% 0 Elementary School Education 0.0% 0 Engineering Graphics & Design 0.0% 0 Engineering Physics 0.0% 0 English Education (TESOL) 0.0% 0 Exercise Science 0.0% 0 Finance 0.0% 0 General Studies (associate's) 0.0% 0 German 0.0% 0	Economics		0.0%	0
Engineering Graphics & Design0.0%0Engineering Physics0.0%0English0.0%0English Education (TESOL)0.0%0Exercise Science0.0%0Finance0.0%0General Studies (associate's)0.0%0German0.0%0German0.0%0			0.0%	0
Engineering Physics0.0%0English0.0%0English Education (TESOL)0.0%0Exercise Science0.0%0Finance0.0%0General Studies (associate's)0.0%0German0.0%0	Elementary School Education		0.0%	0
English0.0%0English Education (TESOL)0.0%0Exercise Science0.0%0Finance0.0%0French0.0%0General Studies (associate's)0.0%0German0.0%0	Engineering Graphics & Design		0.0%	0
English Education (TESOL)0.0%0Exercise Science0.0%0Finance0.0%0General Studies (associate's)0.0%0German0.0%0German0.0%0	Engineering Physics		0.0%	0
Exercise Science0.0%0Finance0.0%0French0.0%0General Studies (associate's)0.0%0Geosciences0.0%0German0.0%0	English		0.0%	0
Finance0.0%0French0.0%0General Studies (associate's)0.0%0Geosciences0.0%0German0.0%0	English Education (TESOL)		0.0%	0
French0.0%0General Studies (associate's)0.0%0Geosciences0.0%0German0.0%0	Exercise Science		0.0%	0
General Studies (associate's)0.0%0Geosciences0.0%0German0.0%0	Finance		0.0%	0
Geosciences0.0%0German0.0%0	French		0.0%	0
German 0.0% 0	General Studies (associate's)		0.0%	0
	Geosciences		0.0%	0
answered question 34	German		0.0%	0
		answere	ed question	34
skipped question 0		skippe	ed question	0


		skippe	d question	0
		answere	d question	34
		/		
Organizational Communication			2.9%	1
Occupational Safety and Health			0.0%	0
Nutrition, Dietetics, & Food Mgmt			0.0%	0
Nursing/RN to BSN			0.0%	0
Nursing			0.0%	0
Nonprofit Leadership Studies			2.9%	1
Music Business			0.0%	0
Music			2.9%	1
Middle School Education			0.0%	0

Television Production	14.7%	5
Theatre	2.9%	1
Wildlife & Conservation Biology	0.0%	0
	answered question	34
	skipped question	0

18. 20. What is the highest degree you eventually hope to receive?

		Response Percent	Response Count
Associate		9.1%	3
Baccalaureate		42.4%	14
Graduate		39.4%	13
Professional		9.1%	3
	answere	ed question	33
	skippe	ed question	1





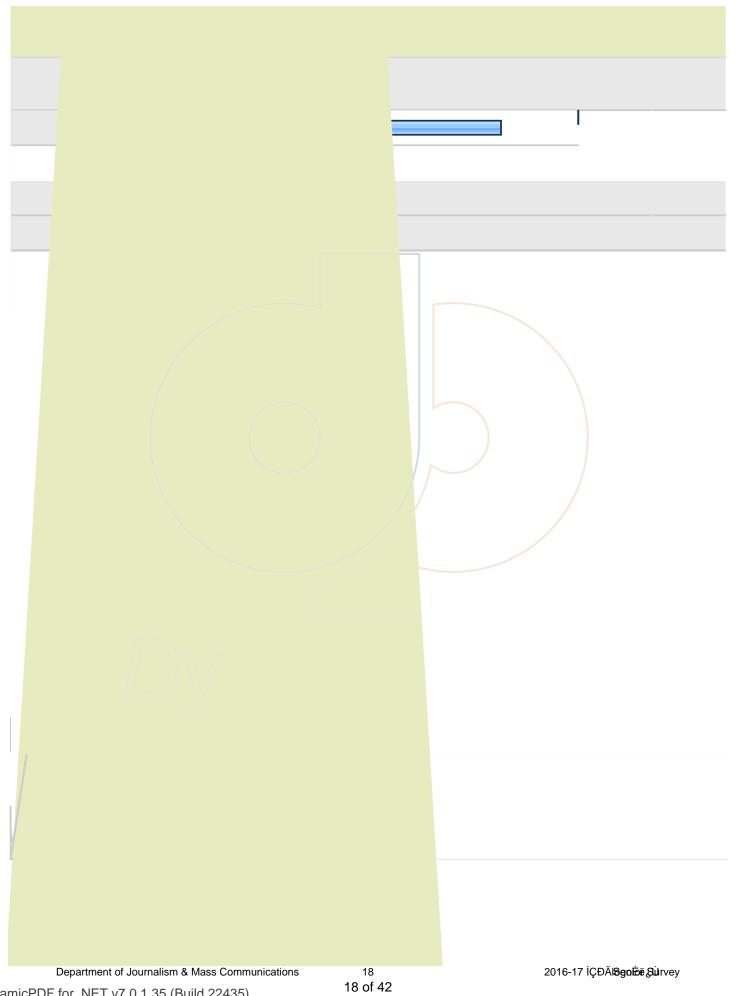
A2. Jume While school was in session during the past vear. how manave Department of Journalism & Mass Communications 16 2016-17 IÇDAlego Ee & Urvey

22. 24. What time would you have preferred?

	Response Percent	Response Count
Late afternoon	33.3%	1
Evening	0.0%	0
Weekend	0.0%	0
During the day	66.7%	2
Online	0.0%	0
	answered question	3
	skipped question	31

23. 25. Which best describes the location where you completed the majority of your courses?

	Response Percent	Response Count
Murray	100.0%	33
Paducah	0.0%	0
Ft. Campbell	0.0%	0
Madisonville	0.0%	0
Hopkinsville	0.0%	0
Henderson	0.0%	0
Online	0.0%	0
Other (please specify)	0.0%	0
	answered question	33
	skipped question	1



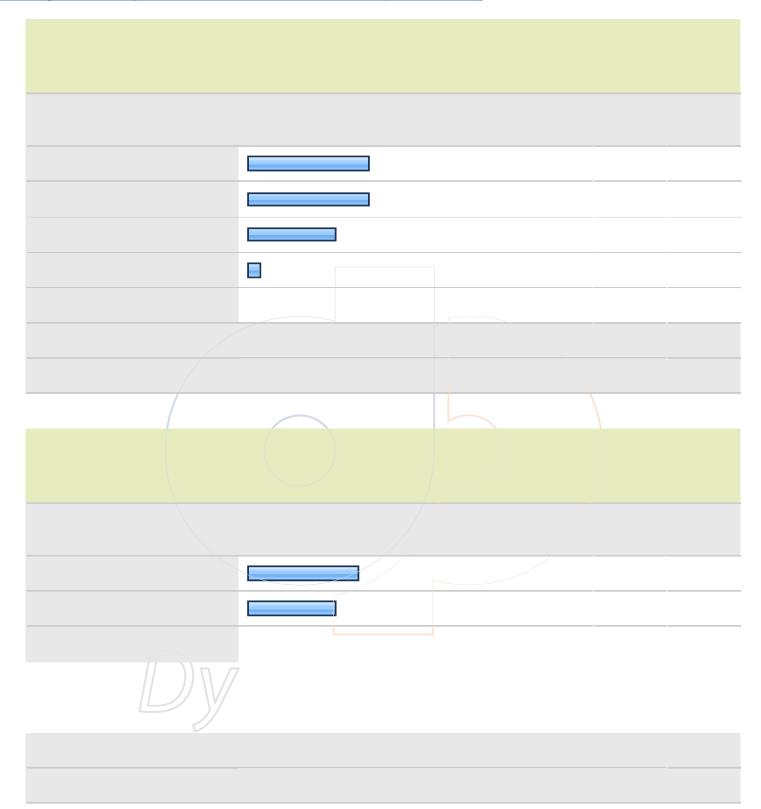
26. 28. Why did it take you an extra semester or more? Response Response Percent Count Work obligation limited my 0.0% 0 enrollment. Family obligations limited my 0.0% 0 enrollment. Tuition and other costs of 8.3% 1 attendance limited my enrollment. A decision to change majors 66.7% 8 added to my requirements. A required course or courses were 16.7% 2 not offered. Credits were lost transferring to 8.3% 1 Murray State. Other (please specify) 50.0% 6 answered question 12 skipped question 22

26. 28. Why did it take you an extra semester or more?	
answered question	12
skipped question	22

27. 29. Did you have trouble getting any course(s) you needed while at Murray State? Response Percent Response Count Yes 27.3% 9 No 72.7% 24 answered question 33 skipped question 1

2/GS95 w /GS0 gs /T1_1 6.75 Tf 0.9852 0 0 09388 511.088 0 I 411.0880thee at 0 -0.98522 0

I		
[



31. 33. Which statement best describes your experience with academic advising in your major/area?

	Response Percent	Response Count
Cannot judge; I did not make use of the opportunity.	3.2%	1
I was satisfied with information my adviser provided.	83.9%	26
Advice was inaccurate, incomplete, or misleading.	9.7%	3
My adviser was not available.	3.2%	1
	answered question	31
	skipped question	3
Dy		

31. 33. Which statement best describes your experience with academic advising in your major/area?

answered question




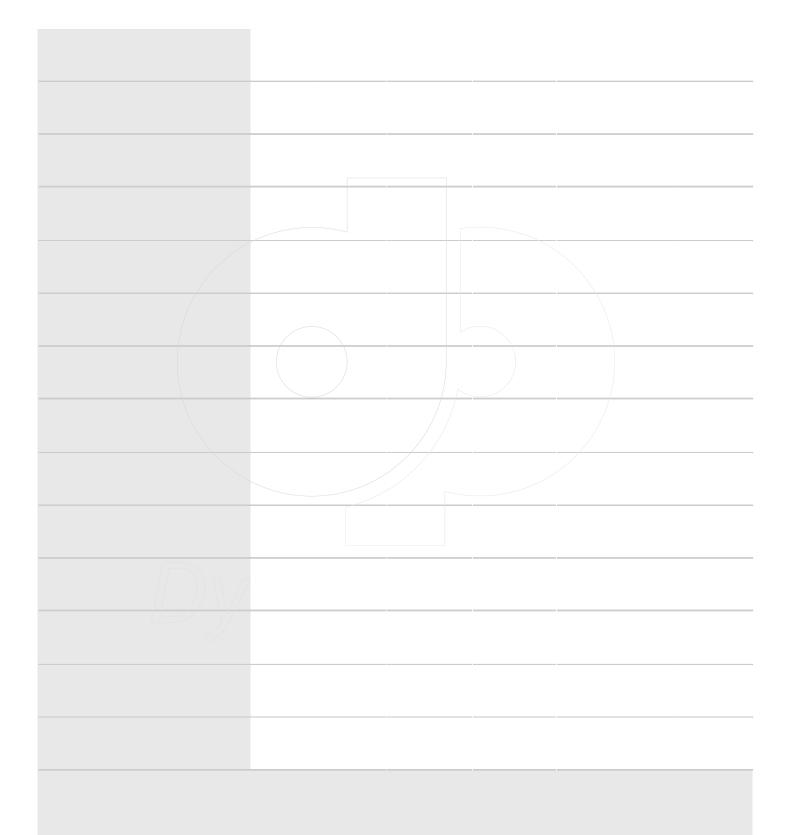


32. Questions 34-48 For each of these items, indicate the extent to which you were

38.7% (12)	58.1% (18)	3.2% (1)	0.0% (0)	3.35	31
38.7% (12)	61.3% (19)	0.0% (0)	0.0% (0)	3.39	31
22.6% (7)	64.5% (20)	12.9% (4)	0.0% (0)	3.10	31
	38.7% (12)	38.7% (12) 61.3% (19)	38.7% (12) 61.3% (19) 0.0% (0)	38.7% (12) 61.3% (19) 0.0% (0) 0.0% (0)	38.7% (12) 61.3% (19) 0.0% (0) 0.0% (0) 3.39

sTd s an hou wer.r nTio 3880087 123.125 Th7D (sTd 92an h -45.08 Department of Journalism & Mass Communications 25 123.125 Th7D (sTd 92an h -45.08




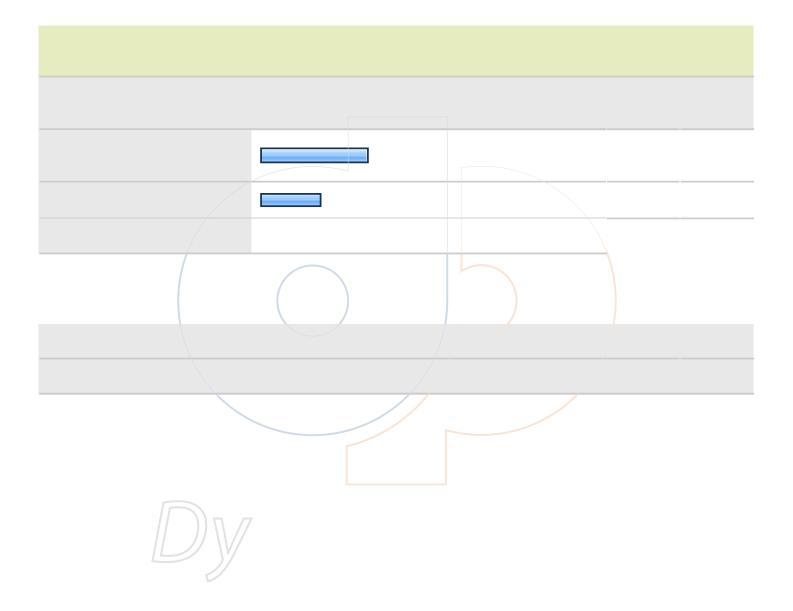


34. Questions 56-89For each of these services, activities or programs that you used, please indicate the extent to which you were satisfied that they met your needs. For those that you did not use, mark the "Did Not Use" option.

82. Student Disability Services (SDS)	20.7% (6)	13.8% (4)	0.0% (0)	0.0% (0)	65.5% (19)	3.60	29
83. Transcript requests	13.8% (4)	44.8% (13)	3.4% (1)	3.4% (1)	34.5% (10)	3.05	29
84. Student Support Services (SSS)	17.2% (5)	13.8% (4)	0.0% (0)	0.0% (0)	69.0% (20)	3.56	29
85. Transfer Center	13.8% (4)	17.2% (5)	3.4% (1)	0.0% (0)	65.5% (19)	3.30	29
86. University Counseling Services	27.6% (8)	20.7% (6)	3.4% (1)	0.0% (0)	48.3% (14)	3.47	29
87. Veteran Services	13.8% (4)	10.3% (3)	0.0% (0)	0.0% (0)	75.9% (22)	3.57	29
88. Wellness Center	31.0% (9)	55.2% (16)	3.4% (1)	0.0% (0)	10.3% (3)	3.31	29
89. Women's Center	13.8% (4)	13.8% (4)	3.4% (1)	0.0% (0)	69.0% (20)	3.33	29
					answered	question	29
					skipped o	question	5

35. 90. To what extent did you participate in Residential College activities?






38. Questions 93-102 The University has formulated ten desired "Characteristics of the Murray State University Graduate." Please indicate how effective your MSU experience was in enhancing your abilities in each area.


	Very effective	Effective	Ineffective	Very ineffective	Rating Average	Rating Count
93. Engage in mature, independent and creative thought and express that thought effectively in oral and written communication;	41.4% (12)	58.6% (17)	0.0% (0)	0.0% (0)	3.41	29
94. Understand and apply the critical and scientific methodologies that academic disciplines employ to discover knowledge and ascertain its validity;	34.5% (10)	55.2% (16)	10.3% (3)	0.0% (0)	3.24	29
95. Apply sound standards of information gathering, analysis and evaluation to reach logical decisions;	31.0% (9)	65.5% (19)	3.4% (1)	0.0% (0)	3.28	29
96. Understand the roles and applications of science and technology in the solution of the problems of a changing world;	31.0% (9)	62.1% (18)	6.9% (2)	0.0% (0)	3.24	29
97. Demonstrate a critical understanding of the world's historical, literary, philosophical and artistic traditions;	27.6% (8)	62.1% (18)	10.3% (3)	0.0% (0)	3.17	29
98. Understand the dynamics of cultural diversity, of competing economic and political systems, and of complex moral and ethical issues;	41.4% (12)	48.3% (14)	10.3% (3)	0.0% (0)	3.31	29
99. Understand the nature of and engage in ethical behavior and responsible citizenship;	37.9% (11)	55.2% (16)	3.4% (1)	3.4% (1)	3.28	29
				answere	ed question	29
				skippe	ed question	5


38. Questions 93-102 The University has formulated ten desired "Characteristics of the Murray State University Graduate." Please indicate how effective your MSU experience was in enhancing your abilities in each area.

100. Understand the importance of the behaviors necessary to maintain a healthy lifestyle;	34.5% (10)	51.7% (15)	10.3% (3)	3.4% (1)	3.17	29
101. Demonstrate mastery of a chosen field of study;	48.3% (14)	48.3% (14)	3.4% (1)	0.0% (0)	3.45	29
102. Value intellectual pursuit and continuous learning in a changing world.	44.8% (13)	48.3% (14)	6.9% (2)	0.0% (0)	3.38	29
				answered	d question	29
				skipped	d question	5
Dy						


39. 103. What do you expect to do after you graduate? Response Response Percent Count I am unsure of my immediate 5 17.2% plans. I will look for a job. 55.2% 16 I will continue working in the 2 6.9% position I now have. I will work at a position I recently 6.9% 2 accepted. I will do additional undergraduate 0.0% 0 work. I will go to graduate school. 13.8% 4 I will go to law school. 0.0% 0 I will go to medical school. 0.0% 0 I will go to other professional 0.0% 0 school. I will not work or attend school. 0.0% 0 answered question 29 skipped question 5







44. Feedback:	
	Response Count
	11
answered question	11
skipped question	23



		answered	Response Percent	Response Count
Accounting				
Accounting				
			ed question	0
		skippe	ed question	34

Career & Technical Education (associate's)		0.0%	0
Career & Technical Education (bachelor's)		0.0%	0
Criminal Justice		 0.0%	0
Elementary School Education		0.0%	0
Health & Physical Education		0.0%	0
Interdisciplinary Early Childhood Education		0.0%	0
Learning & Behavior Disorders		0.0%	0
Middle School Education		0.0%	
le la			

Sociology			0.0%	0
History			0.0%	0
Liberal Arts			0.0%	0
French			0.0%	0
German			0.0%	0
Japanese			0.0%	0
Spanish			0.0%	0
Music			0.0%	0
Music Business			0.0%	0
Psychology			0.0%	0
			/	
Theatre	 		0.0%	0
Biology			0.0%	0
Wildlife & Conservation Biology			0.0%	0
<u> </u>				
		answer	ed question	0
		skipp	ed question	34
		ompp	ou quochon	Ŭ

