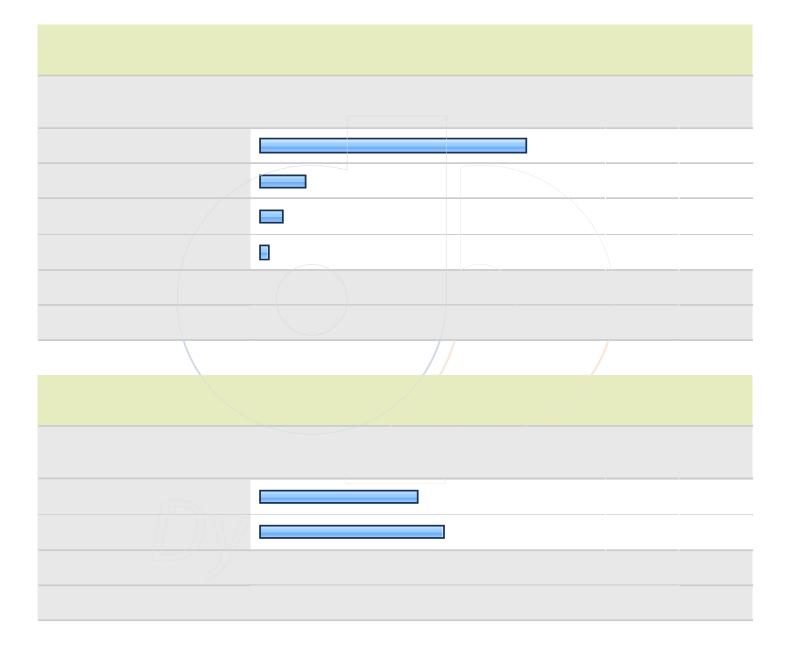

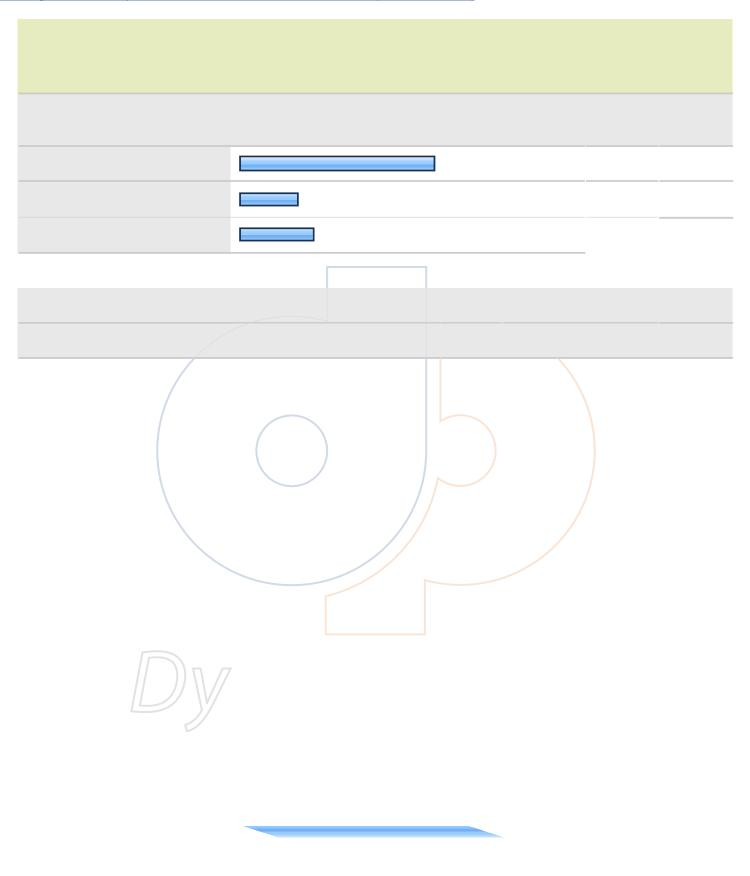


		cy classification at MSU?	5. 5. What is your residen
Response Count	Response Percent		
153	81.4%		In-state
35	18.6%		Out-of-state
0	0.0%		International
188	red question	answ	
1	ped question	ski	
			Dy

5. 5. What is your residency classification at MSU?

















College of Education and Human Services DynamicPDF for .NET v7.0.1.35 (Build 22435)



Civil Engineering Technology (bachelor's)	0.0%	0
Communication Disorders	10.6%	20
Community Health	0.0%	0
Computer Information Systems	0.0%	0
Computer Science	0.0%	0
Creative Writing (BFA)	0.0%	0
Criminal Justice	7.9%	15
Economics	0.0%	0
Electromechanical Engineering Technology	0.0%	0
Elementary School Education	26.5%	50
Engineering Graphics & Design	0.0%	0
Engineering Physics	0.0%	0
English	0.0%	0
English Education (TESOL)	0.0%	0
Exercise Science	0.0%	0
Finance	0.0%	0
French	0.0%	0
General Studies (associate's)	0.0%	0
Geosciences	0.0%	0
German	0.0%	0
	answered question	189
	skipped question	0



Middle School Education		14.3%	27
Music		0.0%	0
Music Business		0.0%	0
Nonprofit Leadership Studies		6.3%	12
Nursing		0.0%	0
Nursing/RN to BSN		0.0%	0
Nutrition, Dietetics, & Food Mgmt		0.0%	0
Occupational Safety and Translant		0.0%	0
Organizational Communication		0.5%	1
Philosophy			
	0		
	0		
	an	swered question	189
		skipped question	0

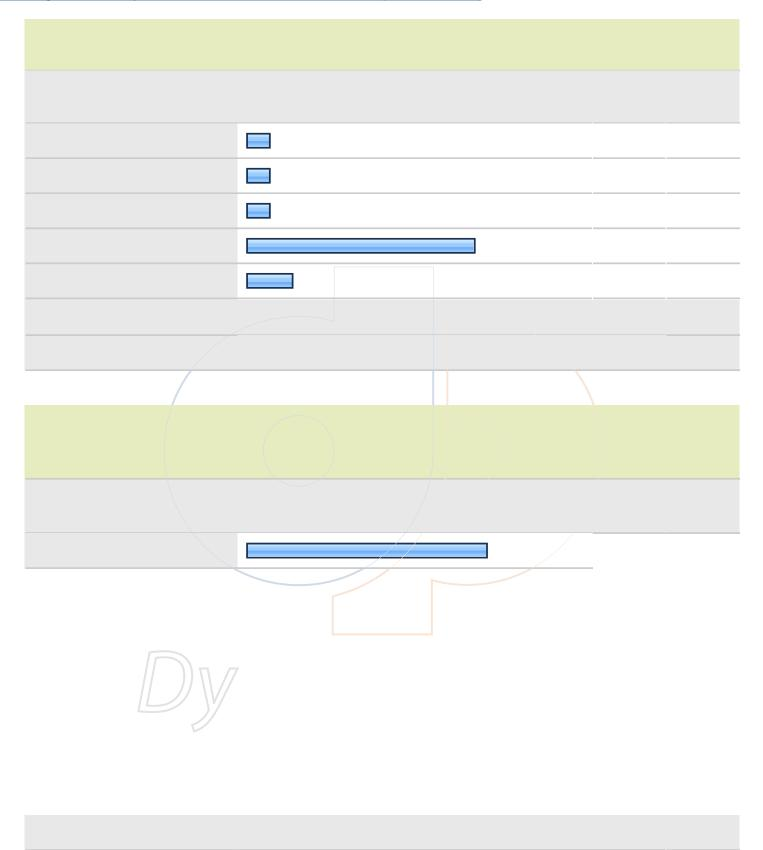
	skipped question	0
	answered question	189
Wildlife & Conservation Biology	0.0%	0
Theatre	0.0%	0
Television Production	0.0%	0


18. 20. What is the highest degree you eventually hope to receive?


		Response Percent	Response Count
Associate		0.5%	1
Baccalaureate		20.1%	38
Graduate		66.1%	125
Professional		13.2%	25
		answered question	189
		skipped question	0

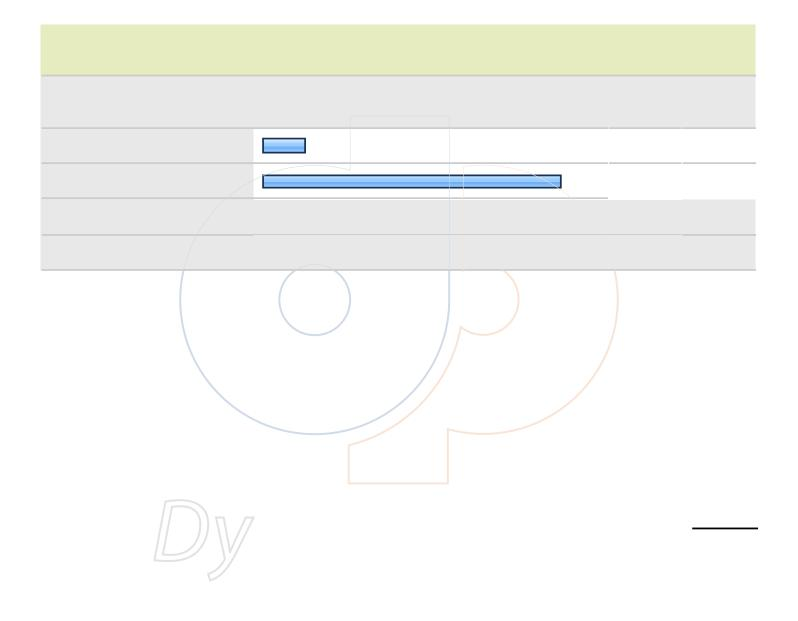
	Response Percent	Respons Count
Did not change major/area	57.1%	10
Did not initially declare major/area	4.2%	
Changed major/area	38.6%	7
	answered question	18
	skipped question	















31. 33. Which statement best describes your experience with academic advising in your major/area?

			Response Percent	Response Count
Cannot judge; I did not make use of the opportunity.	0		0.5%	1
l was satisfied with information my adviser provided.			87.2%	164
Advice was inaccurate, incomplete, or misleading.			11.2%	21
My adviser was not available.			1.1%	2
		answer	ed question	188
		skipp	ed question	1
Dy				

31. 33. Which statement best describes your experience with academic advising in your major/area?

answered questio	n 188
skipped questio	n 1






32. Questions 34-48 For each of these items, indicate the extent to which you were satisfied.


			Pogue and Overby)
61.6% (56) 5.6% (10) 1.1% (2) 3.24	61.6% (56) (109)	31.6% (56)	48. Computer, individual and group work spaces available within University Libraries (Waterfield,
59.2% (106) 3.4% (6) 2.2% (4) 3.27	2% (63)	35.2% (63)	47. Access to on-hand or electronic library resources
60.0% 5.1% (9) 2.3% (4) 3.23 (105)	S% (57)	32.6% (57)	46 Effectiveness of library personnel in meeting your information needs
5.1% (9) $2.3%$ (4) 3.23	60.0% (57)	32.6% (57)	

33. Questions 49-55 University Studies is designed to offer you a broad base of skills and knowledge and to prepare you for upper division study. Please indicate how effective University Studies at Murray State was in helping you achieve these goals.

	Very effective	Effective	Ineffective	Very ineffective	Rating Average	Rating Count
49. Writing skills	31.0% (54)	62.6% (109)	6.3% (11)	0.0% (0)	3.25	174
50. Speaking skills	32.8% (57)	64.9% (113)	2.3% (4)	0.0% (0)	3.30	174
51. Critical thinking skills	37.4% (65)	58.0% (101)	3.4% (6)	1.1% (2)	3.32	174
52. Technology skills/computer skills	25.9% (45)	65.5% (114)	7.5% (13)	1.1% (2)	3.16	174
53. General knowledge in the liberal arts and sciences	23.6% (41)	68.4% (119)	7.5% (13)	0.6% (1)	3.15	174
54. International perspectives	23.6% (41)	65.5% (114)	9.8% (17)	1.1% (2)	3.11	174
55. Stimulation of interest in areas outside your chosen field of study	28.2% (49)	63.8% (111)	5.7% (10)	2.3% (4)	3.18	174
				answere	d question	175

skipped question 14





68. International student support services	6.0% (10)	15.5% (26)	0.6% (1)	0.0% (0)	78.0% (131)	3.24	1(
69. Internet and wireless access							
\square							

34. Questions 56-89For each of these services, activities or programs that you used, please indicate the extent to which you were satisfied that they met your needs. For those that you did not use, mark the "Did Not Use" option.

					skipped	question	20
					answered	question	169
89. Women's Center	7.8% (13)	17.5% (29)	0.6% (1)	0.6% (1)	73.5% (122)	3.23	166
88. Wellness Center	29.2% (49)	34.5% (58)	2.4% (4)	0.0% (0)	33.9% (57)	3.41	168
87. Veteran Services	4.2% (7)	11.4% (19)	0.0% (0)	0.6% (1)	83.7% (139)	3.19	166
86. University Counseling Services	7.2% (12)	19.8% (33)	1.2% (2)	1.2% (2)	70.7% (118)	3.12	167
85. Transfer Center	16.8% (28)	32.9% (55)	1.8% (3)	1.2% (2)	47.3% (79)	3.24	167
84. Student Support Services (SSS)	14.4% (24)	21.0% (35)	0.6% (1)	0.0% (0)	64.1% (107)	3.38	167
83. Transcript requests	17.9% (30)	51.2% (86)	4.2% (7)	1.2% (2)	25.6% (43)	3.15	168
82. Student Disability Services (SDS)	10.2% (17)	14.4% (24)	0.6% (1)	0.0% (0)	74.9% (125)	3.38	167

35. 90. To what extent did you participate in Residential College activities?

	Response Percent	Response Count
Did not participate	51.8%	87
Frequently	10.1%	17
Occasionally	20.2%	34
Seldom	17.9%	30
	answered question	168
	skipped question	21
Dy		

35. 90. To what extent did you participate in Residential College activities?

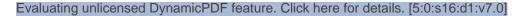
answered	question	168	;
----------	----------	-----	---

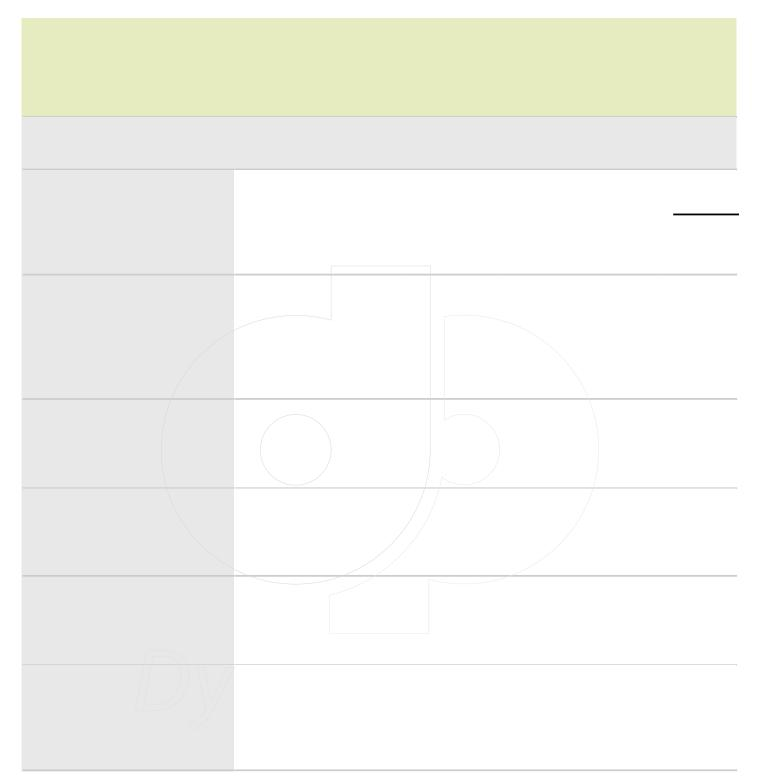
skipped	question	21
---------	----------	----

36. 91. Which phrase best describes your opinion of Residential Colleges? Response Response Constant Percent Notafanailian Residen Residential 43.7% 73 Colleges Very positive 16.8t3TTf 0.9852 0 0 answered question 167 skipped question 22

Percen382612251227352.5 1 6.75 Tf Tn.9nega373.4846 40056608

DynamicPDF for .NET v7.0.1.35 (Build 22435)



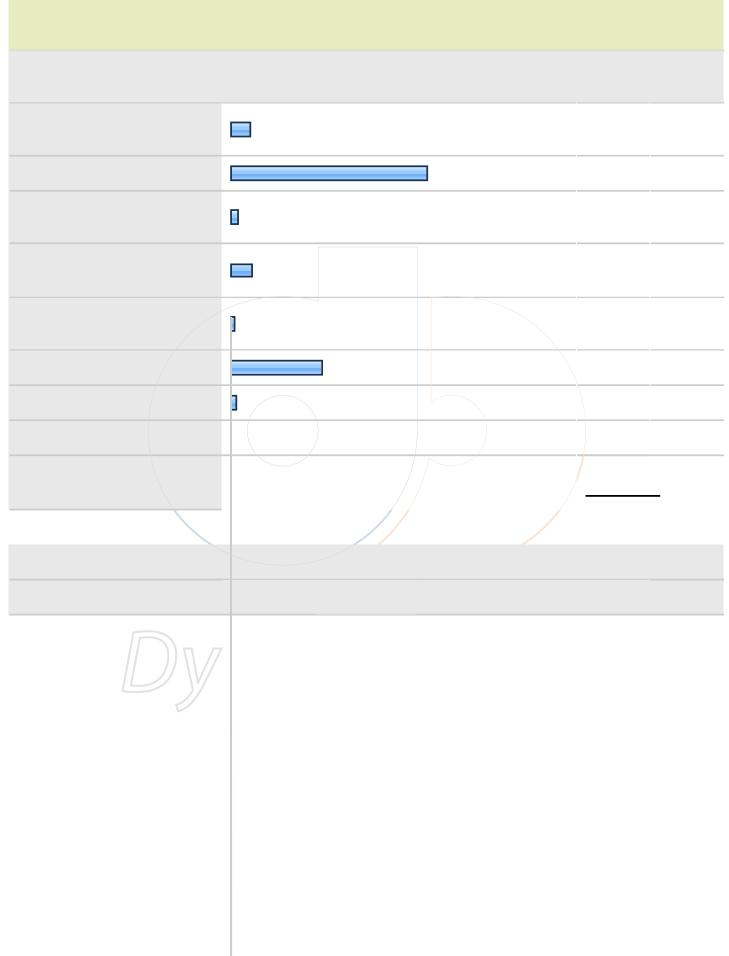


Maisrery Stlate Clinicy cosit va Gilteride sa te . & Adde sere and icate how College of Education and Human Services 33 amicPDE for .NET v7.0.1.35 (Build 22435) 33 of 44

DynamicPDF for .NET v7.0.1.35 (Build 22435)

38. Questions 93-102 The University has formulated ten desired "Characteristics of the Murray State University Graduate." Please indicate how effective your MSU experience was in enhancing your abilities in each area.

100. Understand the importance of the behaviors necessary to maintain a healthy lifestyle;	40.0% (64)	55.0% (88)	4.4% (7)	0.6% (1)	3.34	160
101. Demonstrate mastery of a chosen field of study;	41.3% (66)	57.5% (92)	0.6% (1)	0.6% (1)	3.39	160
102. Value intellectual pursuit and continuous learning in a changing world.	41.3% (66)	56.3% (90)	2.5% (4)	0.0% (0)	3.39	160
				answered	I question	160
				skipped	I question	29
Π						




College of Education and Human Services DynamicPDF for .NET v7.0.1.35 (Build 22435) 2016-17 ÌÇÐÄl**8gobë S**úlrvey


39. 103. What do you expect to do after you graduate?	
answered question	166
skipped question	23

40. 104. If you are already employed, how closely related is your job to your field of study?

		Response Percent	Response Count
Extremely close		16.0%	26
Somewhat close		13.6%	22
Somewhat different		3.1%	5
Extremely different		6.2%	10
I cannot determine		1.9%	3
Does not apply		59.3%	96
	answer	ed question	162
	skipp	ed question	27


College of Education and Human Services DynamicPDF for .NET v7.0.1.35 (Build 22435)







44. Feedback:	
	Response Count
	22
answered question	22
skipped question	167



		Response Percent	Response Count
Accounting		0.0%	0
Advertising		0.0%	0
Business Administration (associate's)		0.0%	0
Business Administration (bachelor's)		0.0%	0
Business GIS (certificate)		0.0%	0
Computer Information Systems		0.0%	0
Computer Science		0.0%	0
Economics		0.0%	0
Finance		0.0%	0
Graphic Communications Media		0.0%	0
International Business		0.0%	0
Journalism		0.0%	0
Management		0.0%	0
Marketing		0.0%	0
Organizational Communication		0.0%	0
Public Relations		0.0%	0
Television Production		0.0%	0
Telecommunications Systems Mgmt		0.0%	0
	answer	ed question	0
	skipp	ed question	189

45. 17. Please identify the program/major in which you are earning a degree. If you have a double major, check both of your majors. (Note: Liber1.082.3284 Tmm/major in wl

(associate's) 0.0% 0 Career & Technical Education (bachelor's) 0.0% 0 Criminal Justice 0.0% 0 Elementary School Education 0.0% 0 Health & Physical Education 0.0% 0 Interdisciplinary Early Childhood Education 0.0% 0 Learning & Behavior Disorders 0.0% 0 Middle School Education 0.0% 0 Recreation & Leisure Services 0.0% 0 Youth & Nonprofit Leadership 0.0% 0 Creative Writing (BFA) 0.0% 0 English Education (TESOL) 0.0% 0 Philosophy 0.0% 0 International Affairs 0.0% 0				
(bachelor's) 0.0% 0.0% 0 Criminal Justice 0.0% 0 Elementary School Education 0.0% 0 Health & Physical Education 0.0% 0 Interdisciplinary Early Childhood Education 0.0% 0 Learning & Behavior Disorders 0.0% 0 Middle School Education 0.0% 0 Middle School Education 0.0% 0 Social Work 0.0% 0 Youth & Nonprofit Leadership 0.0% 0 Creative Writing (BFA) 0.0% 0 English Education (TESOL) 0.0% 0 Philosophy 0.0% 0 International Affairs 0.0% 0			0.0%	0
Elementary School Education 0.0%			0.0%	0
Health & Physical Education 0.0% 0 Interdisciplinary Early Childhood 0.0% 0 Learning & Behavior Disorders 0.0% 0 Middle School Education 0.0% 0 Recreation & Leisure Services 0.0% 0 Social Work 0.0% 0 Youth & Nonprofit Leadership 0.0% 0 Creative Writing (BFA) 0.0% 0 English Education (TESOL) 0.0% 0 Philosophy 0.0% 0 Philosophy 0.0% 0	Criminal Justice		0.0%	0
Interdisciplinary Early Childhood 0.0% 0.0% 0 Learning & Behavior Disorders 0.0% 0 0 Middle School Education 0.0% 0 0 Recreation & Leisure Services 0.0% 0 0 Social Work 0.0% 0 0 Youth & Nonprofit Leadership 0.0% 0 0 Art 0.0% 0 0 0 Creative Writing (BFA) 0.0% 0 0 0 English Education (TESOL) 0.0% 0 0 0 0 Philosophy Philosophy 0.0% 0	Elementary School Education		0.0%	0
Education 0.0% 0.0% 0.0% Learning & Behavior Disorders 0.0% 0.0% 0.0% Middle School Education 0.0% 0.0% 0.0% Recreation & Leisure Services 0.0% 0.0% 0.0% Social Work 0.0% 0.0% 0.0% 0.0% Youth & Nonprofit Leadership 0.0%	Health & Physical Education		0.0%	0
Middle School Education 0.0% 0.0% Recreation & Leisure Services 0.0% 0.0% Social Work 0.0% 0.0% Youth & Nonprofit Leadership 0.0% 0.0% Art 0.0% 0.0% Creative Writing (BFA) 0.0% 0.0% English 0.0% 0.0% Philosophy 0.0% 0.0% Political Science 0.0% 0.0%			0.0%	0
Recreation & Leisure Services 0.0% 0 Social Work 0.0% 0 Youth & Nonprofit Leadership 0.0% 0 Art 0.0% 0 Creative Writing (BFA) 0.0% 0 English Education (TESOL) 0.0% 0 Philosophy 0.0% 0 International Affairs 0.0% 0	Learning & Behavior Disorders		0.0%	0
Social Work0.0%Youth & Nonprofit Leadership0.0%Art0.0%Creative Writing (BFA)0.0%English0.0%English Education (TESOL)0.0%Philosophy0.0%Oplitical Affairs0.0%Oplitical Science0.0%	Middle School Education		0.0%	0
Youth & Nonprofit Leadership0.0%Art0.0%Creative Writing (BFA)0.0%English0.0%English Education (TESOL)0.0%Philosophy0.0%International Affairs0.0%Political Science0.0%	Recreation & Leisure Services		0.0%	0
Art0.0%Creative Writing (BFA)0.0%English0.0%English Education (TESOL)0.0%Philosophy0.0%International Affairs0.0%Political Science0.0%	Social Work		0.0%	0
Creative Writing (BFA) English English Education (TESOL) Philosophy International Affairs Political Science	Youth & Nonprofit Leadership		0.0%	0
EnglishEnglishEnglish Education (TESOL)0.0%Philosophy0.0%International Affairs0.0%Political Science0.0%	Art		0.0%	0
English Education (TESOL)0.0%0.0%Philosophy0.0%0.0%0International Affairs0.0%0.0%0Political Science0.0%0.0%0	Creative Writing (BFA)		0.0%	0
Philosophy 0.0% 0 International Affairs 0.0% 0 Political Science 0.0% 0	English		0.0%	0
International Affairs 0.0% 0 Political Science 0.0% 0	English Education (TESOL)		0.0%	0
Political Science 0.0% 0	Philosophy		0.0%	0
	International Affairs		0.0%	0
Public Administration 0.0% 0	Political Science		0.0%	0
	Public Administration		0.0%	0

0	0.0%		Sociology
0	0.0%		History
0	0.0%		Liberal Arts
0	0.0%		French
0	0.0%		German
0	0.0%		Japanese
0	0.0%		Spanish
0	0.0%		Music
0	0.0%		Music Business
0	0.0%		Psychology
0	0.0%		Theatre
0	0.0%		Biology
0	0.0%		Wildlife & Conservation Biology
0	0.0%		Chemistry
0	0.0%		Applied Physics
0	0.0%		Engineering Physics
0	0.0%		Physics
0	0.0%		Geosciences
0	0.0%		Civil Engineering Technology (associate's)
0	0.0%		Civil Engineering Technology (bachelor's)
0	ed question	answere	
189	ed question	skippe	

