#### **MSU Senior Survey**



#### 1. 1. Graduation Date

#### Month

	May	August	December	Response Count
Please select the month and year that you plan to graduate:	59.3% (16)	40.7% (11)	0.0% (0)	27

#### Year

	2012	2013	2014	2015	2016	2017	2018	2019	2020	Response Count
Please select the month and year that you plan to graduate:	0.0%	0.0%	0.0%	29.6% (8)	70.4% (19)	0.0%	0.0%	0.0%	0.0%	27
							ans	wered q	uestion	27
skipped question				0						

# 2. 2. Gender Response Percent Count Female 96.3% 26 Male 3.7% 1 answered question 27 skipped question 0

#### 3. 3. Ethnic Background

		Response Percent	Response Count
White		96.3%	26
Black/African-American		3.7%	1
Asian		0.0%	0
Hispanic/Latino		0.0%	0
American Indian/Alaskan Native		0.0%	0
Native Hawaiian/Other Pacific Islander		0.0%	0
Two or more races		0.0%	0
	answer	ed question	27
	skipp	ed question	0

#### 4. 4. Are you a U.S. citizen?

	Response Percent	Response Count
Yes	100.0%	27
No	0.0%	0
	answered question	27
	skipped question	0

#### 5. 5. What is your residency classification at MSU?

	Response Percent	Response Count
In-state	40.7%	11
Out-of-state	59.3%	16
International	0.0%	0
	answered question	27
	skipped question	0

#### 8. 8. Has either of your parents received a degree from MSU?

	Response Percent	Response Count
Yes	7.4%	2
No	92.6%	25
	answered question	27
	skipped question	0

#### 9. 9. What was your original entry status to MSU?

	Response Percent	Response Count
Freshman	77.8%	21
Transfer from community college/technical school	11.1%	3
Transfer from 4-yr institution	11.1%	3
	answered question	27
	skipped question	0

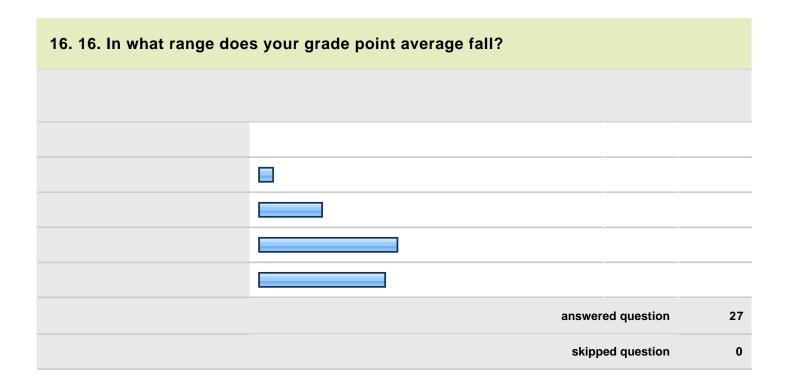
#### 10. 10. How many credits were transferred?

Response Count	Response Percent	
1	16.7%	12 or fewer
0	0.0%	13-30
3	50.0%	31-60
2	33.3%	Over 60
6	answered question	
21	skipped question	

11. 11. Approximately who	at percent of your University StuPsiour Uni0.	91 0.k8.99	99 cm2ra
			,

#### 13. 13. In which Residential College are you a member?

	Response Percent	Response Count
Do not know	7.4%	2
Clark College	11.1%	3
Elizabeth College	11.1%	3
Franklin-Springer Colleges	14.8%	4
Hart College	29.6%	8
Hester College	3.7%	1
Regents College	3.7%	1
Richmond College	18.5%	5
White College	0.0%	0
	answered question	27
	skipped question	0



	,	

17. 17. Please identify the program/major in which you are earning a degree. If you have a double major, check both of your majors. (Note: Liberal Arts and Integrated Studies Students, check Liberal Arts or Integrated Studies. Do not check your field of study as a major.)

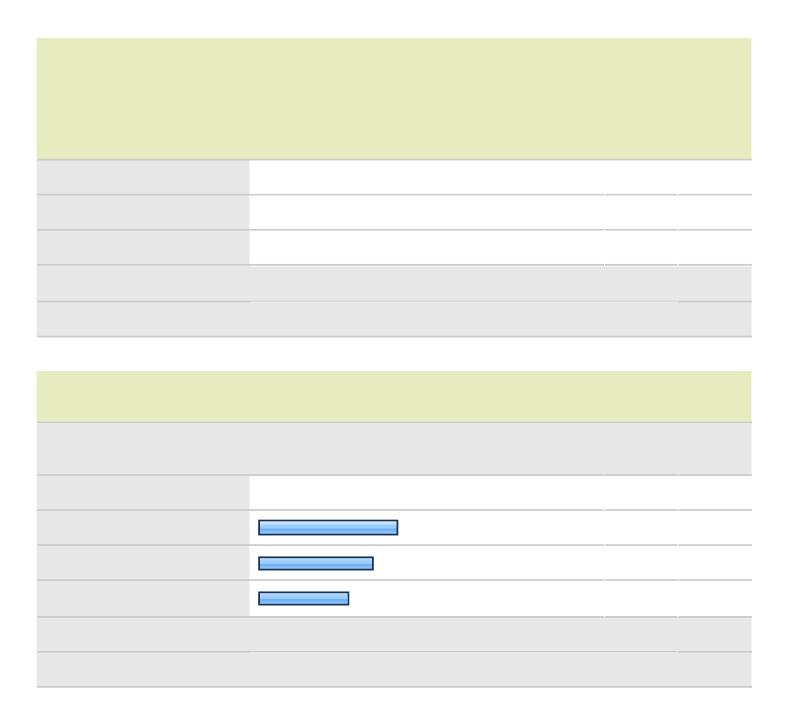
Civil Engineering Technology (bachelor's)	0.0%	0
Communication Disorders	0.0%	0
Community Health	0.0%	0
Computer Information Systems	0.0%	0
Computer Science	0.0%	0
Creative Writing (BFA)	0.0%	0
Criminal Justice	0.0%	0
Economics	3.7%	1
Electromechanical Engineering Technology	0.0%	0
Elementary School Education	0.0%	0
Engineering Graphics & Design	0.0%	0
Engineering Physics	0.0%	0
English	0.0%	0
English Education (TESOL)	0.0%	0
Exercise Science	0.0%	0
Finance	0.0%	0
French	0.0%	0
General Studies (associate's)	0.0%	0
Geosciences	0.0%	0
German	0.0%	0
	answered question	27
	skipped question	0

17. 17. Please identify the program/major in which you are earning a degree. If you have a double major, check both of your majors. (Note: Liberal Arts and Integrated Studies Students, check Liberal Arts or Integrated Studies. Do not check your field of study as a major.)

Graphic Communications Media	0.0%	0
Health & Physical Education	0.0%	0
Health Information Administration	0.0%	0
History	0.0%	0
Industrial Technology (associate's)	0.0%	0
Integrated Studies (BIS)	0.0%	0
Interdisciplinary Early Childhood Education	0.0%	0
Interior Design	0.0%	0
International Business	0.0%	0
International Studies	0.0%	0
Japanese	0.0%	0
Journalism	0.0%	0
Learning & Behavior Disorders	0.0%	0
Liberal Arts	0.0%	0
Logistics & Supply Chain Management	0.0%	0
Management	0.0%	0
Manufacturing Technology	0.0%	0
Marketing	0.0%	0
Mathematics	3.7%	1
	answered question	27
	skipped question	0

17. 17. Please identify the program/major in which you are earning a degree. If you have a double major, check both of your majors. (Note: Liberal Arts and Integrated Studies Students, check Liberal Arts or Integrated Studies. Do not check your field of study as a major.)

Middle School Education	0.0%	0
Music	0.0%	0
Music Business	0.0%	0
Nonprofit Leadership Studies	3.7%	1
Nursing	0.0%	0
Nursing/RN to BSN	0.0%	0
Nutrition, Dietetics, & Food Mgmt	0.0%	0
Occupational Safety and Health	0.0%	0
Organizational Communication	0.0%	0
Philosophy	0.0%	0
Physics	0.0%	0
Political Science	0.0%	0
Psychology	0.0%	0
Public Administration	0.0%	0
Public Relations	0.0%	0
Recreation & Leisure Services	0.0%	0
Social Work	0.0%	0
Sociology	0.0%	0
Spanish	0.0%	0
Telecommunications Systems Mgmt	0.0%	0
	answered question	27
	skipped question	0




19. 21. Which best describes your situation?	
answered question	27

<u> </u>		

24. 26. Did you take any c	24. 26. Did you take any online courses while at Murray State?			
	Response Percent	Response Count		
Yes	96.3%	26		
No	3.7%	1		
	answered question	27		
	skipped question	0		

<del>-</del>	

26. 28. Why did it take you an extra semester or more?			



# 31. 33. Which statement best describes your experience with academic advising in your major/area?

	Response Percent	Response Count
Cannot judge; I did not make use of the opportunity.	0.0%	0
I was satisfied with information my adviser provided.	88.9%	24
Advice was inaccurate, incomplete, or misleading.	11.1%	3
My adviser was not available.	0.0%	0
	answered question	27
	skipped question	0

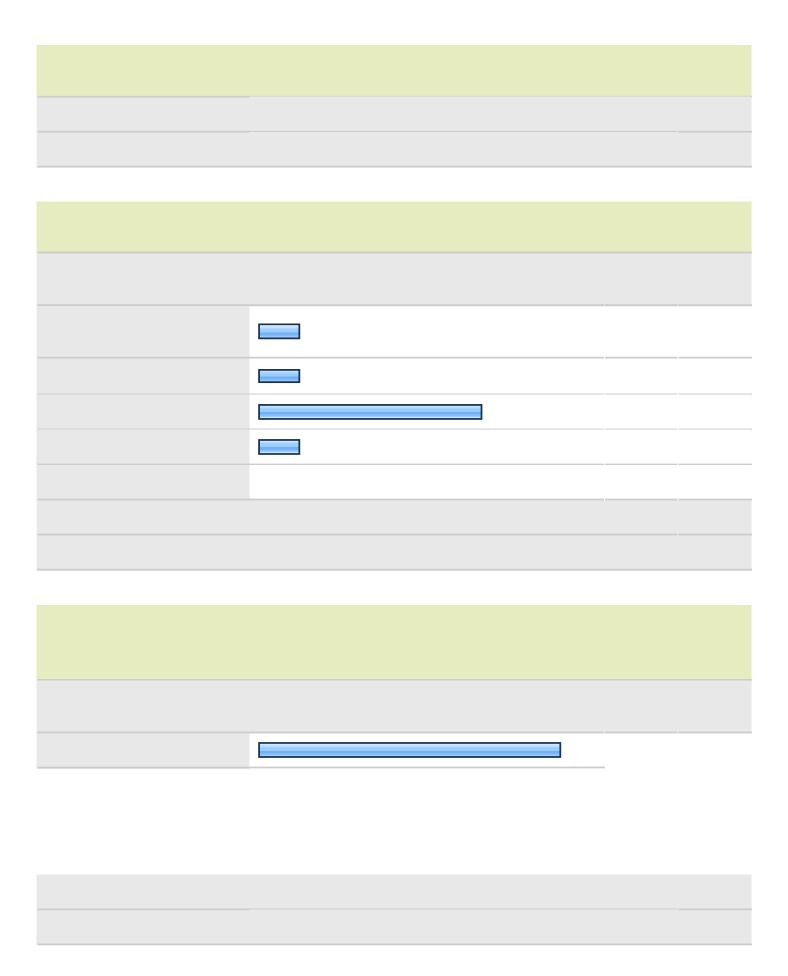
## 31. 33. Which statement best describes your experience with academic advising in your major/area?

answered question	27
skipped question	0

46 Effectiveness of library personnel in meeting your information needs	30.8% (8)	65.4% (17)	3.8% (1)	0.0% (0)	3.27	26
47. Access to on-hand or electronic library resources	23.1% (6)	65.4% (17)	11.5% (3)	0.0% (0)	3.12	26
48. Computer, individual and group						
	,					

#### 35. 90. To what extent did you participate in Residential College activities?

	Response Percent	Response Count
Did not participate	11.5%	3
Frequently	19.2%	5
Occasionally	42.3%	11
Seldom	26.9%	7
	answered question	26
	skipped question	1



38. Questions 93-102 The University has formulated ten desired "Characteristics of the Murray State University Graduate." Please indicate how effective your MSU experience was in enhancing your abilities in each area.

	Very effective	Effective	Ineffective	Very ineffective	Rating Average	Rating Count
93. Engage in mature, independent and creative thought and express that thought effectively in oral and written communication;	32.0% (8)	68.0% (17)	0.0% (0)	0.0% (0)	3.32	25
94. Understand and apply the critical and scientific methodologies that academic disciplines employ to discover knowledge and ascertain its validity;	32.0% (8)	68.0% (17)	0.0% (0)	0.0% (0)	3.32	25
95. Apply sound standards of information gathering, analysis and evaluation to reach logical decisions;	36.0% (9)	64.0% (16)	0.0% (0)	0.0% (0)	3.36	25
96. Understand the roles and applications of science and technology in the solution of the problems of a changing world;	32.0% (8)	68.0% (17)	0.0% (0)	0.0% (0)	3.32	25
97. Demonstrate a critical understanding of the world's historical, literary, philosophical and artistic traditions;	28.0% (7)	56.0% (14)	16.0% (4)	0.0% (0)	3.12	25
98. Understand the dynamics of cultural diversity, of competing economic and political systems, and of complex moral and ethical issues;	28.0% (7)	72.0% (18)	0.0% (0)	0.0% (0)	3.28	25
99. Understand the nature of and engage in ethical behavior and responsible citizenship;	28.0% (7)	68.0% (17)	4.0% (1)	0.0% (0)	3.24	25
				answered question		25
				skippe	ed question	2

# 38. Questions 93-102 The University has formulated ten desired "Characteristics of the Murray State University Graduate." Please indicate how effective your MSU experience was in enhancing your abilities in each area.

				skipped	I question	2
				answered	I question	25
102. Value intellectual pursuit and continuous learning in a changing world.	32.0% (8)	68.0% (17)	0.0% (0)	0.0% (0)	3.32	25
101. Demonstrate mastery of a chosen field of study;	44.0% (11)	56.0% (14)	0.0% (0)	0.0% (0)	3.44	25
100. Understand the importance of the behaviors necessary to maintain a healthy lifestyle;	32.0% (8)	64.0% (16)	4.0% (1)	0.0% (0)	3.28	25

#### 39. 103. What do you expect to do after you graduate?

	Response Percent	Response Count
I am unsure of my immediate plans.	16.0%	4
I will look for a job.	32.0%	8
I will continue working in the position I now have.	4.0%	1
I will work at a position I recently accepted.	12.0%	3
I will do additional undergraduate		
	answered question	25
	skipped question	2

39. 103. What do you expect to do after you graduate?	
answered question	25
skipped question	2

40. 104. If you are already employed, how closely related is your job to your field of study?						
Response						
answered question	25					
skipped question	2					

# 41. 105. If you intend to work full-time, what do you expect your salary to be? answered question 25 skipped question 2

### 42. 106. If you intend to continue your education, please indicate which statement best describes the institution you will attend.

	Response Percent	Response Count
Murray State University	12.0%	3
University/College in Kentucky	4.0%	1
University/College outside Kentucky	32.0%	8
Does not apply	52.0%	13
	answered question	25
	skipped question	2

#### 43. 107. "I would recommend Murray State University to a prospective student."

	Response Percent	Response Count
Strongly agree	56.0%	14
Agree	36.0%	9
Disagree	4.0%	1
Strongly disagree	4.0%	1
	answered question	25
	skipped question	2