MSU Senior Survey



1. 1. Graduation Date

Month

	Мау	August	December	Response Count
Please select the month and year that you plan to graduate:	100.0% (5)	0.0% (0)	0.0% (0)	5

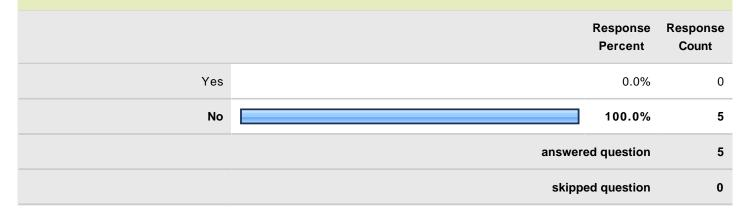
Year

	2012	2013	2014	2015	2016	2017	2018	2019	2020	Response Count
Please select the month and year that you plan to graduate:	0.0% (0)	0.0% (0)	0.0% (0)	0.0% (0)	100.0% (5)	0.0% (0)	0.0% (0)	0.0% (0)	0.0% (0)	5
							ans	wered q	uestion	5
							sk	ipped q	uestion	0

Second er Response Percent Response Count Female 60.0% 3 Male 40.0% 2 Skipped question 0 0

Department of Theatre

8. 8. Has either of your parents received a degree from MSU?



9. 9. What was your origin	nal entry status to MSU?	
	Response Percent	Response Count
Freshman	80.0%	4
Transfer from community college/technical school	0.0%	0
Transfer from 4-yr institution	20.0%	1
	answered question	5
	skipped question	0

10. 10. How many credits	were transferred?	
	Response Percent	Response Count
12 or fewer	100.0%	1
13-30	0.0%	0
31-60	0.0%	0
Over 60	0.0%	0
	answered question	1
	skipped question	4

11. 11. Approximately what percent of your University Studies (general education) classes did you take at MSU?

Response Percent	Response Count
0.0%	0
0.0%	0
0.0%	0
100.0%	1
answered question	1
skipped question	4
	Percent 0.0% 0.0% 0.0% 0.0% 100.0% answered question

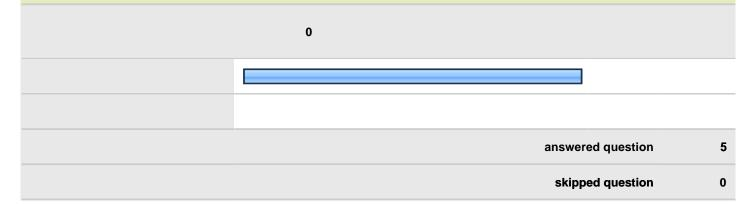
12. 12. What has been your attendance status at MSU?

Response Count	Response Percent	
4	80.0%	Primarily full-time
1	20.0%	Primarily part-time
5	answered question	
0	skipped question	

13. 13. In which Residential College are you a member?			
	answered question		

13. 13. In which Residential College are you a member?		
answered question	5	
skipped question	0	

14. 14. Have you ever received any type of Financial Aid while at MSU? (scholarships, grants, work-study, etc.)



	0
0	

	Response Percent	Response Count
Accounting	0.0%	0
Advertising	0.0%	0
Agricultural Science & Technology (associate's)	0.0%	0
Agricultural Science (bachelor's)	0.0%	0
Animal Technology/Animal-Equine	0.0%	0
Animal Technology/Vet Tech, Pre-Vet	0.0%	0
Applied Physics	0.0%	0
Art	0.0%	0
Athletic Training	0.0%	0
Biology	0.0%	0
Business Administration (associate's)	0.0%	0
Business Administration (bachelor's)	0.0%	0
Career & Technical Education (associate's)	0.0%	0
Career & Technical Education (bachelor's)	0.0%	0
Chemistry	0.0%	0
Civil Engineering Technology (associate's)	0.0%	0
	answered question	5
	skipped question	0

%	0.0	0
%	0.0	0
%	0.0	0
%	0.0	0
%	0.0	0
%	0.0	0
%	0.0	0
%	0.0	0
%	0.0	0
%	0.0	0
%	0.0	0
%	0.0	0
%	0.0	0
%	0.0	0
%	0.0	0
%	0.0	0
%	0.0	0
%	0.0	0
%	0.0	0
%	0.0	0
on	answered question	5
on	skipped question	0

Graphic Communications Media		0.0%	0
Health & Physical Education		0.0%	0
Health Information Administration		0.0%	0
History		0.0%	0
Industrial Technology (associate's)			
	answe	ered question	5
	skip	ped question	0

Television Production	0.0%	0
Theatre	100.0%	5
	answered question	5
	skipped question	0

19. 21. Which best descri	bes your situation?	
	Response Percent	Response Count
Did not change major/area	80.0%	4
Did not initially declare major/area	0.0%	0
Changed major/area	20.0%	1
	answered question	5
	skipped question	0

19. 21. Which best describes your situation?	
answered question	5
skipped question	0

20. 22. While school was in session during the past year, how many hours per week, on average, did you work for pay?

		Response Percent	Response Count
Did not work		20.0%	1
	answere	ed question	5
	skippe	ed question	0

22. 24. What time would you have preferred?

	Response Percent	Response Count
Late afternoon	0.0%	0
Evening	0.0%	0
Weekend	100.0%	1
During the day	0.0%	0
Online	0.0%	0
	answered question	1
	skipped question	4

23. 25. Which best describes the location where you completed the majority of your courses?

	Response Percent	Response Count
Murray	100.0%	5
Paducah	0.0%	0
Ft. Campbell	0.0%	0
Madisonville	0.0%	0
Hopkinsville	0.0%	0
Henderson	0.0%	0
Online	0.0%	0
Other (please specify)	0.0%	0
	answered question	5
	skipped question	0

Department of -	Theatre
-----------------	---------

26. 28. Why did it take you aah f 1]ma844 0 1 296 e12 or more?					

29. 31. Which statement best describes your experience with off-campus coop/internship?

	Response Percent	Response Count
Cannot judge; I did not have one.	60.0%	3
My experience was very valuable.	20.0%	1
My experience was valuable.	0.0%	0
My experience was of little value.	20.0%	1
My experience was of no value.	0.0%	0
	answered question	5
	skipped question	0

30. 32. Which statement best describes your experience with on-campus facultydirected research, scholarly, or creative project?

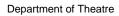
	Response Percent	Response Count
Cannot judge; I did not have one.	60.0%	3
My experience was very valuable.	20.0%	1
My experience was valuable.	20.0%	1
My experience was of little value.	0.0%	0
My experience was of no value.	0.0%	0
	answered question	5
	skipped question	0

31. 33. Which statement best describes your experience with academic advising in your major/area?

	Response Percent	Response Count
Cannot judge; I did not make use of the opportunity.	0.0%	0
I was satisfied with information my adviser provided.	60.0%	3
Advice was inaccurate, incomplete, or misleading.	40.0%	2
My adviser was not available.	0.0%	0
	answered question	5
	skipped question	0

31. 33. Which statement best describes your experience with academic advising in your major/area?

answered question	5
skipped question	0





34. Questions 56-89For each of these services, activities or programs that you used, please indicate the extent to which you were satisfied that they met your needs. For those that you did not use, mark the "Did Not Use" option.

69. Internet and wireless access for study and research needs	40.0% (2)	40.0% (2)	20.0% (1)	0.0% (0)	0.0% (0)	3.20	5
70. Intramural Sports and Recreation	0.0% (0)	0.0% (0)	0.0% (0)	0.0% (0)	100.0% (5)	0.00	5
71. LGBT programs	0.0% (0)	0.0% (0)	0.0% (0)	0.0% (0)	100.0% (5)	0.00	5
72. Lowry Center/Developmental courses and tutoring	0.0% (0)	0.0% (0)	0.0% (0)	0.0% (0)	100.0% (5)	0.00	5
73. Library	40.0% (2)	60.0% (3)	0.0% (0)	0.0% (0)	0.0% (0)	3.40	5
74. MSU web site	25.0% (1)	75.0% (3)	0.0% (0)	0.0% (0)	0.0% (0)	3.25	4
75. NCAA Sports	0.0% (0)	0.0% (0)	0.0% (0)	0.0% (0)	100.0% (5)	0.00	5
76. Online courses that are not Blackboard or Canvas	20.0% (1)	20.0% (1)	0.0% (0)	0.0% (0)	60.0% (3)	3.50	5
77. Public Safety/Security Services	40.0% (2)	0.0% (0)	20.0% (1)	0.0% (0)	40.0% (2)	3.33	5
78. Registration through myGate	40.0% (2)	60.0% (3)	0.0% (0)	0.0% (0)	0.0% (0)	3.40	5
79. Residential College programming and activities	0.0% (0)	20.0% (1)	0.0% (0)	0.0% (0)	80.0% (4)	3.00	5
80. Scholarships/grants/student employment	20.0% (1)	40.0% (2)	0.0% (0)	0.0% (0)	40.0% (2)	3.33	5
81. Services for non-traditional students	20.0% (1)	0.0% (0)	0.0% (0)	0.0% (0)	80.0% (4)	4.00	5
82. Student Disability Services (SDS)	20.0% (1)	0.0% (0)	0.0% (0)	0.0% (0)	80.0% (4)	4.00	5
					answered o	question	5
					skipped o	question	0

36. 91. Which phrase best describes your opinion of Residential Colleges?

	Response Percent	Response Count
Not familiar with Residential Colleges	20.0%	1
Very positive	0.0%	0
Positive	80.0%	4
Negative	0.0%	0
Very negative	0.0%	0
	answered question	5
	skipped question	0

37. 92. When you graduate how many times will you have studied abroad during your university career?

	Response Percent	Response Count
None	20.0%	1
One	80.0%	4
Two	0.0%	0
Three or more	0.0%	0
	answered question	5
	skipped question	0

38. Questions 93-102 The University has formulated ten desired "Characteristics of the Murray State University Graduate." Please indicate how effective your MSU experience was in enhancing your abilities in each area.

100. Understand the importance of the behaviors necessary to maintain a healthy lifestyle;	20.0% (1)	80.0% (4)	0.0% (0)	0.0% (0)	3.20	5
101. Demonstrate mastery of a chosen field of study;	40.0% (2)	60.0% (3)	0.0% (0)	0.0% (0)	3.40	5
102. Value intellectual pursuit and continuous learning in a changing world.	40.0% (2)	60.0% (3)	0.0% (0)	0.0% (0)	3.40	5
				answered	I question	5
				skipped	I question	0

39. 103. What do you exp	ect to do after you gradua	ate?	
		Response Percent	Response Count
I am unsure of my immediate plans.		20.0%	1
l will look for a job.		40.0%	2
I will continue working in the position I now have.		0.0%	C
I will work at a position I recently accepted.		40.0%	2
I will do additional undergraduate			
		answered question	5
		skipped question	0

39. 103. What do you expect to do after you graduate?		
answered question	5	
skipped question	0	

40. 104. If you are already employed, how closely related is your job to your field of study?

	Response Percent	Response Count
Extremely close	20.0%	1
Somewhat close	0.0%	0
Somewhat different	40.0%	2
Extremely different	0.0%	0
I cannot determine	0.0%	0
Does not apply	40.0%	2
	answered question	5
	skipped question	0

41. 105. If you intend to work full-time, what do you expect your salary to be?				
	Response Percent	Response		
	answered question	5		
	skipped question	0		