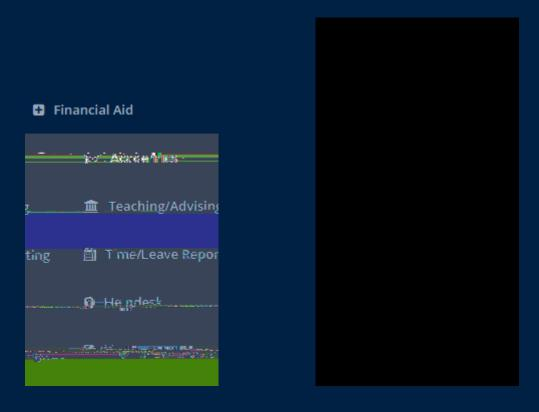
## Murray State University Emergency Notification System myGate Information Change

U 'o 'Racer Alert Emergency Notification System uses the information you provide in your

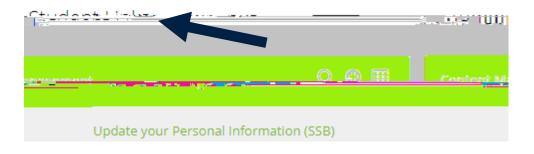
Step 1: To begin, direct your browser to: <a href="https://mygate.murraystate.edu">https://mygate.murraystate.edu</a>
Log in to your myGate Account

## Step 2: From the myGate home screen, select

on the left side of the screen





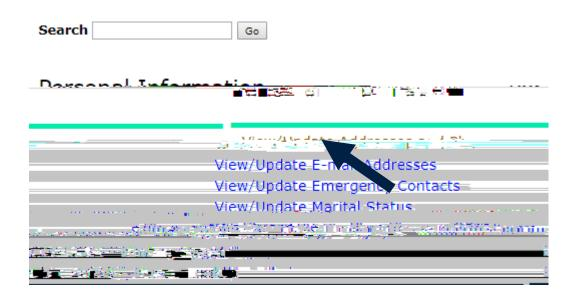


Step 3: Employees follow the link a the bottom right of the page


Self-o "

Step 3: Look for the Student Links section of your myGate page






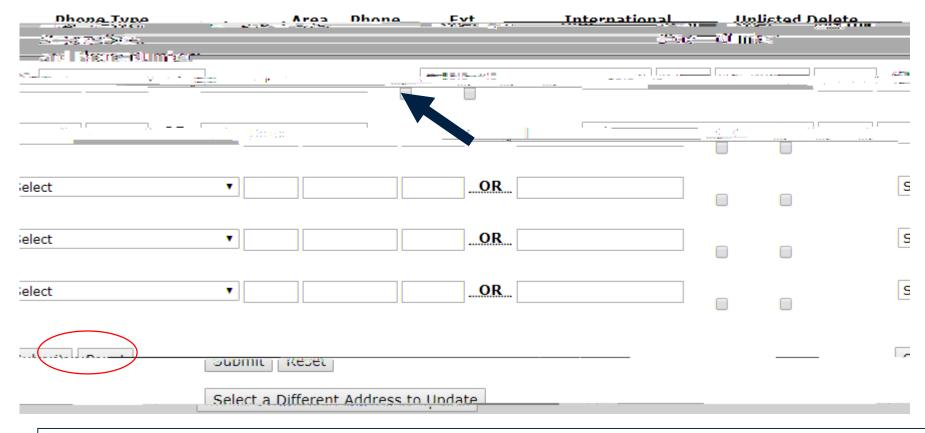
Step 5: Select View/Update Addresses and Phones link



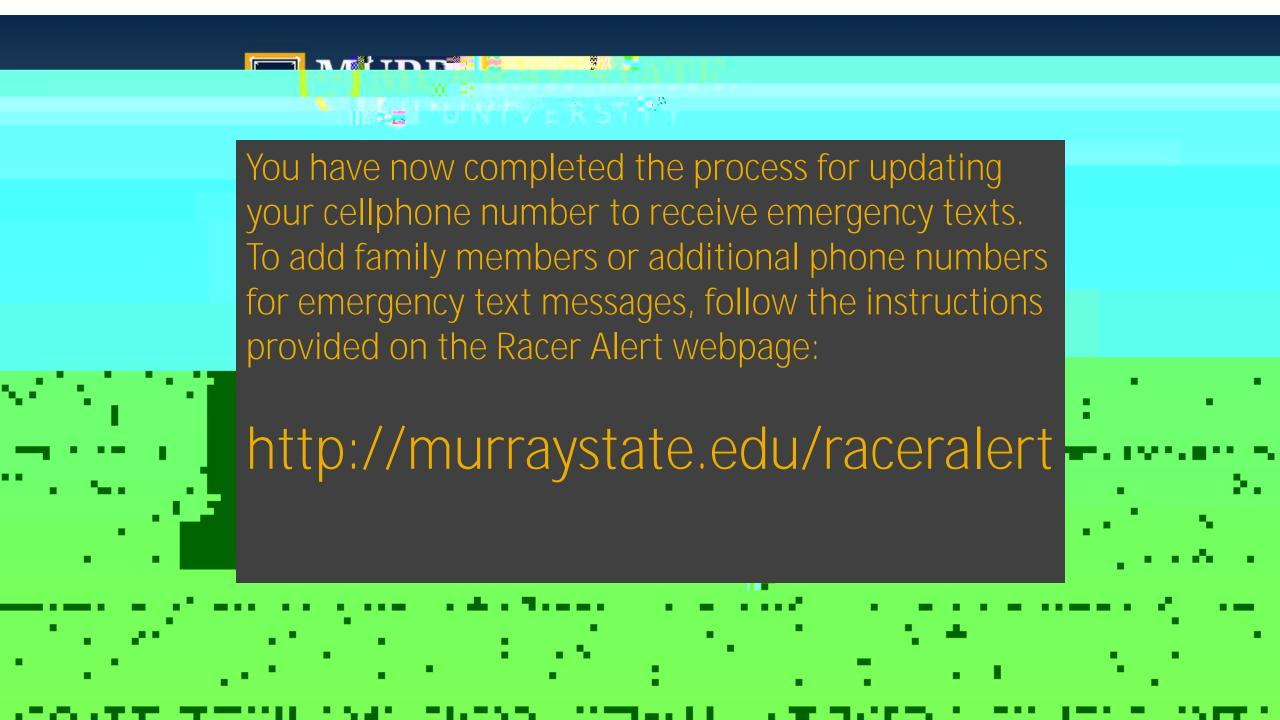
## Step 6: Select Update Addresses and Phones



Step 7: Select the Cellular Phone link



Step 8: Use the Drop Down menu to select Cellular Phone or, if you already have a cell phone number entered, type the new number in and click the Submit button.



## Questions regarding Racer Alert Emergency Notification?

Contact the Murray State Police at (270) 809-2222 or by email at MSU.RacerAlert@murraystate.edu